

Prioritising early childhood to promote the nation's health, wellbeing and prosperity

February 2024





This report has been approved by the Academy of Medical Sciences' Council.

The Academy is most grateful to Professor Helen Minnis FMedSci, Professor Sir Andrew Pollard FMedSci and to the members of the Steering Group for undertaking this study. We thank the Academy's Officers, Council members, the external Review Group appointed by Council, and staff, as well as our Fellows and all those who have contributed through our evidence-gathering interviews, engagement workshops and stakeholder meetings.

Contributions by the Steering Group were made purely in an advisory capacity. The members of the Steering Group participated in an individual capacity and not as representatives of their organisations. Steering Group members are detailed below. A biography and summary of the Steering Group members' interests, as well as further details about the development of this report, can be found on our website at the following address: www.acmedsci.ac.uk/child-health/report-preparation.

Professor Helen Minnis FMedSci (Co-Chair), Professor of Child and Adolescent Psychiatry, University of Glasgow

Professor Sir Andrew Pollard FMedSci (Co-Chair), Ashall Professor of Infection and Immunity & Director of the Oxford Vaccine Group, Department of Paediatrics, University of Oxford

Professor Kathleen Boyd, Professor of Health Economics, University of Glasgow

John Davidson, Lived experience expert

Professor Keith Godfrey MBE FMedSci, Professor of Epidemiology & Human Development, University of Southampton

Professor Jonathan Green FMedSci, Professor of Child and Adolescent Psychiatry, University of Manchester

Professor Catherine Law CBE FMedSci, Emeritus Professor, Population, Policy & Practice Department, University College London Great Ormond Street Institute of Child Health

Professor Neena Modi FMedSci, Professor of Neonatal Medicine and Faculty of Medicine Vice-Dean (International), Imperial College London

Ngawai Moss, Lived experience expert

Professor Stavros Petrou, Academic Research Lead in Health Economics and Professor of Health Economics, University of Oxford

Professor Jane Sandall CBE, Professor of Social Science and Women's Health, King's College London

Professor Russell Viner CBE FMedSci (member until 1 November 2023), Chief Scientific Advisor, Department for Education; Professor in Adolescent Health, University College London

The project was funded by a core grant from the UK Government Department for Science, Innovation and Technology (DSIT) and was carried out independently of Government.

All web references were accessed in December 2023. This work is © the Academy of Medical Sciences and is licensed under Creative Commons Attribution 4.0 International.

Prioritising early childhood to promote the nation's health, wellbeing and prosperity

Contents

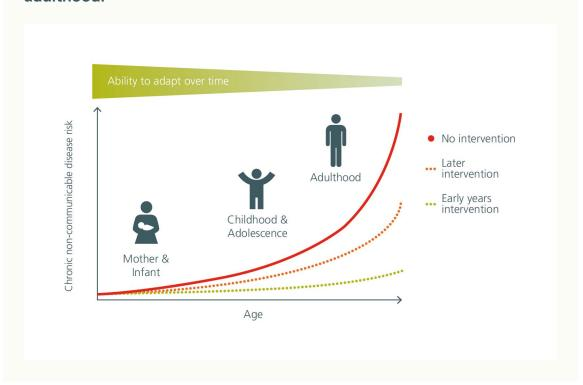
Executive summary	4
Background	10
Why prioritise the early years?	
Opportunities to intervene in the early years	18
Priorities to address	32
Conclusion	40

Executive summary

To transform the health and prosperity of the nation we recommend that current and future Governments prioritise improving health and wellbeing and reducing inequalities in early childhood.

The health of the UK population is deteriorating, with inequalities between the health of the most and least deprived widening, leading to detrimental impacts on both the economy and society. 1,2,3,4 Health in the early years (which we define in this report as encompassing preconception, through pregnancy, to the first five years of childhood) forms the basis for mental and physical health and wellbeing through the rest of the life course with consequent benefits to population health, national productivity, innovation and the prosperity of the nation. 5,6 However, the importance of the early years to health and wellbeing through childhood into adult life, and to our nation's economic prosperity, is not always recognised in policy development across Government. While there is a clear and urgent need to improve the current health of the UK population, our ambition is to also transform future population health through innovative changes to the circumstances in the early years to improve the health and wellbeing of children now and as they progress to adulthood. The scientific evidence from studies examining the development of health and disease shows that the impact of various factors during the early years is profound and long-lasting, since this is a major period of brain and organ development. 5,7 The early years provide a crucial window of opportunity to improve children's health in the short and long term, providing cumulative benefits, and avoiding the greater challenge and expense of intervening later in life (see figure below).

A visual representation based on the theory of the developmental origins of health and disease indicating that interventions in childhood are likely to be more effective at reducing the risk of developing a chronic disease across the life course compared with interventions in adulthood.^{8,9}



The messages of our report are urgent, because, despite its importance, health in the early years is under serious threat. The infant survival rate in the UK has stalled in recent years, ¹⁰ and is worse than in 60% of other Organization for Economic Cooperation and Development (OECD) nations. ¹¹ Other metrics of child health and wellbeing point in a similar direction. The prevalence of obesity is increasing, ¹² demands on all childhood mental health services are growing, ¹³ breastfeeding rates are amongst the lowest of comparable high-income countries, ranking 15th out of 19 countries, ¹⁴ the majority of childhood vaccination rates have fallen below the World Health Organization (WHO) recommended levels, ^{15–18} and dental extractions due to preventable tooth decay remain a top reason for hospital admission of children. ¹⁹ The decline in child health and wellbeing is being further compounded by recent crises related to climate change, global conflicts, increases in the cost of living, and the COVID-19 pandemic. Those living in the most disadvantaged circumstances are impacted most strongly, widening health inequalities which persist throughout life and are often transmitted to subsequent generations. ^{20–22} Child health and wellbeing are the result of overlapping influences (known as the wider determinants of health), such as poverty, family and carer health, and the physical environment including air quality, food and housing. A suite of interventions is therefore needed across the system, including health, education, nutrition, income, housing and the environment.

In this report, we set out the rationale and scientific basis for a strong, sustained policy focus on improving health in the early years. We focus on the evidence of the value of intervening during the period from preconception up to the age of 5, highlighting areas where the evidence points to effective and impactful interventions, and setting out priorities to address in order to transform the health of our population.

We recommend that UK Government departments prioritise improving health and wellbeing and reducing inequalities in the first 5 years of life in order to enhance the health and economic prosperity of the UK now and in the future, by urgently addressing the following priorities:

Priority 1: Implement effective interventions and policies to improve child health and wellbeing and promote research to identify further approaches



There is substantial evidence identifying where interventions need to be made to improve child health and wellbeing, such as reducing child poverty, supporting emotional and cognitive development, tackling obesity, improving vaccinations and immunity, supporting breastfeeding, enhancing air quality and respiratory health, and promoting oral health, among others. Evaluated interventions in some of these areas already exist. We recommend that in all UK nations, Government, the NHS and local authorities, work together to implement proven interventions and policies to improve child health and wellbeing at scale and to a high quality.

We consistently heard through our evidence gathering that funding for research into child health exists but is limited in the early years. For example, the Royal College of Paediatrics and Child Health (RCPCH) informed us that their analysis of UK health research figures estimated that just 5% of the UK's health research spend focuses on the health of children and young people. We recommend that, in all UK nations, the Government, NHS, local authorities and research funders work together to support further collation of evidenced, cost-effective interventions and policies, and evaluate new interventions and policies. We also recommend further investment in research into improving health in the early years. In particular, ongoing research is necessary to understand causal pathways leading from exposures in early development to later health risks and to identify effective interventions and policies, including for emerging threats to child health. This would also inform existing areas of research interest (ARIs) related to child health across Government departments.²³

Priority 2: Establish a unifying vision across Government for the early years to overcome policy silos



Despite the opportunities to intervene across multiple areas, child policy in the UK is developed and implemented in silos. Enhanced working across departments would help to coordinate the policies, programmes and resources needed to improve child health and wellbeing. Ongoing commitments from consecutive Governments in all UK nations are needed to make child health a priority and improve outcomes for children. In all UK nations, we recommend the development of a unifying vision across Government that prioritises early years health and wellbeing. This vision should promote the use of evidence related to child health in all policies and coordinate resources across departments. For example, in England, the Office for Health Improvement and Disparities (OHID), supported by the Cabinet Office and working with the Chief Medical Officer (CMO), as well as the networks of Chief Scientific Advisors and Permanent Secretaries across Government, should initiate this joined-up approach to improving child health.

Priority 3: Address the decline in the child and family health workforce and fragmentation across sectors to deliver effective services for children



The NHS, local authorities and community care all have a significant role to play in supporting families. However, the system is fragmented and overwhelmed, and not structured in a way that provides parents and carers with easy access to early childhood services. ²⁴ Services need to be appropriately resourced, delivered at scale and to a high quality, and joined up to provide safe and effective care. **We recommend that in all UK nations, Government, the NHS and local authorities work together to address the decline in the child and family health workforce.** There is a critical opportunity in the development of Integrated Care Systems (ICSs) to overcome fragmentation of services for the early years by coordinating across the NHS, community care and local authorities.

Priority 4: Collect, improve access to and link a broader range of data to facilitate research into interventions and policies that improve child health and wellbeing and their effective implementation



Continuous development, implementation, monitoring and evaluation of proven and potential interventions and policies are required to improve child health and wellbeing. To do this, better collection of and access to a broader range of quantitative and qualitative data on the wider determinants of health and wellbeing across the life course (e.g. education, social care income, criminal justice and the environment) is necessary. We call upon departments of health and public health bodies in all UK nations to review the existing mechanisms for collecting, accessing and linking data on the wider determinants of child health and wellbeing. Governments in all UK nations should ensure that interventions and policies are formally evaluated in accordance with the Government's Magenta Book to ensure they are impactful and cost effective.²⁵

Priority 5: Ensure diverse child, parent and carer perspectives are represented in the development and implementation of new policies and interventions to facilitate their uptake and improve the likelihood of their success



Involving children, parents and carers in developing child health policies and interventions is vital to ensuring their success. We recommend that diverse voices and perspectives of children, through or in addition to their parents and carers, should be included in the development of policies and interventions to ensure they address their needs and that implementation is effective. This could enhance success by raising awareness and increasing uptake.

Not only does each child have a right to a safe and healthy childhood, but their health and wellbeing is also the foundation for their health in adult life. Action taken now to improve health in the early years offers a powerful opportunity to benefit the nation, and secure a more prosperous economic future.

Child health issues in numbers



30th out of 49

out of 49
OECD countries

The UK ranks 30th out of 49 OECD countries for infant mortality.¹¹



Rise in infant mortality

Between 2014 and 2017, there was a sustained rise in infant mortality in England, with this rise disproportionately affecting the poorest areas of the country, widening inequalities in infant mortality.²⁶



1 in 5

children falling short of early learning goals

Around one in five children (21%) aged 2–2.5 years were found to have fallen short of their expected level of development in 2022/23.^{27,28}



1/5

of children aged 5 are overweight or obese

Over a fifth of children aged 5 are overweight or obese. Children living in the most deprived areas are twice as likely to be obese than those in the least deprived areas.²⁹



Childhood vaccination targets not met

Data from 2021–2022 show that across the UK, the majority of routine vaccination programmes **do not meet the 95% coverage target** set by the WHO,^{15–18} and this has led to preventable infectious diseases and death



1/4

of all 5 year olds affected by tooth decay

In 2019, tooth decay, a preventable condition, affected nearly a quarter of all 5 year olds in England. It is the most common reason that children aged between 6 and 10 years old are admitted to hospital. 30,31



Air pollution linked to

asthma

In Bradford, it was found that air pollution is linked to 33% of childhood asthma cases, ³² whilst in London, 7% of all childhood hospital admissions for asthma between 2017 and 2019 were attributable to air pollution. ³³



1 in 5

experience mental health problems around pregnancy

Around 1 in 5 women will experience mental health problems during or after pregnancy, 70% will hide or underplay the severity of their illness, and suicide is the leading cause of direct maternal death within a year of having a baby.³⁴ Poor maternal mental health has been linked with poorer cognitive and emotional development in their children.^{35,36}



Behavioural problems risk 6x higher with persistent adversity

Children who are exposed to persistent poor parental mental health and poverty are at six times more risk of experiencing socioemotional behavioural problems compared to their peers.²⁷



<u>Limited</u> mental health referrals for aged 2 & under

Services for infants and their parents are limited. Prior to recent NHS reforms and the scale up of ICSs, children and young people's mental health services in 42% of Clinical Commissioning Group areas in England would not accept referrals for children aged 2 and under, despite the services nominally covering ages 0–18.³⁸



£16.13 billion

the cost to society of not addressing issues early

Data from the Royal Foundation and the London School of Economics reveal that the cost to society of addressing the issues that might have been avoided through action in early childhood has been estimated to be £16.13 billion each year (estimates from 2018/19). ³⁹ The figure of £16.13 billion is likely to be an underestimate, as it neither includes the later costs of failing to provide the right support early on, nor the losses to the productivity and earnings of individuals over their lifetime. ³⁹

Child health opportunities in numbers



13% return on investment from early years programmes



2,860

hospitalisations at age 5

by age 11, and 8.5% by age 15. Each year this represents **2,860 fewer** of 11-15 year olds.41



60% less tooth decay with fluoridation

with higher water fluoride and be admitted to hospital to



3/4

parents better supported by services

parents showing improvement in



388,000

asthma symptoms

suffering 388,000 fewer days with



20 million

cases and 4,500 deaths have been



Pre-term birth reduced by 24% with continuity of midwife care

midwife care, however, can reduce the likelihood of pre-term



neural tube defects prevented

around 20% of the current UK total cases of neural tube

Background

The health of the UK population is deteriorating. Between 1960 and 2020, the UK rank among Organization for Economic Cooperation and Development (OECD) countries for life expectancy at birth fell from 7th to 23rd.²

In addition, inequalities in life expectancy have increased in recent years. In the most deprived areas, male life expectancy is 9.7 years lower than in the least deprived areas, with female life expectancy 7.9 years lower. Furthermore, healthy life expectancy (the number of years spent in 'very good' or 'good' health) for women decreased across all UK nations between 2017 and 2019 relative to 2014–2016, with healthy life expectancy for men following the same pattern except in Northern Ireland.³ From 2017–2019 to 2018–2020, Scotland saw an additional significant decrease of 1.4 years in male healthy life expectancy at birth, with other UK nations showing no significant change in either direction.⁵⁰ Inequality in healthy life expectancy between the most and least deprived areas is 19.3 years for females and 18.6 years for males.⁵¹ Analysis by the Health Foundation has found that poor health is increasingly driving a rise in economic inactivity, with inactivity due to ill health rising since before the COVID-19 pandemic.⁴

Health in the early years, which we define in this report as encompassing preconception, through pregnancy, to the first five years of childhood, presents a key opportunity to address this decline in population health. Exposures and experiences in the early years have an important influence on the trajectory of mental and physical health across the whole life course (see Figure 1 and section on why prioritise the early years),^{52–55} presenting opportunities for short- and long-term benefits and policy impact. However, in recent years, progress on infant mortality has stalled.¹⁰ Between 2014 and 2017, there was a sustained rise in infant mortality in England, with about a third of the increase suggested to be attributable to rising child poverty.²⁶ The latest data show that infant mortality in the UK, a key indicator of a nation's health, is worse than in around 60% of other OECD nations,¹¹ and 2021 saw the first rise in perinatal mortality across the UK following 7 years of year-on-year reduction.⁵⁶ Other metrics of child health and wellbeing point in a similar direction: the prevalence of obesity is increasing,¹² demands on all childhood mental health services are growing,¹³ breastfeeding rates are amongst the lowest of comparable high-income countries, ranking 15th out of 19 countries,¹⁴ the majority of childhood vaccination rates have fallen below the World Health Organization (WHO) recommended levels,^{15–18} and dental extractions due to preventable tooth decay remain a top reason for hospital admission of children.¹⁹

The effects of these downward trajectories are felt most strongly in areas of greater socioeconomic deprivation. The impact of the wider determinants of health means that in these areas, higher rates of poverty (see Box 1),⁵⁷ poorer-quality housing,⁵⁸ more limited access to green space,^{59,60} and increased exposure to air pollution^{61,62} underpin substantially poorer health in the early years, and are a driving force of health inequalities.¹ The wider determinants of health also intersect with other factors such as ethnicity and geography to further drive inequalities.⁵⁷ The English Health Inequalities Strategy, which included increased investment in healthcare, the early years, education and neighbourhood renewal, was associated with a reduction in geographical inequalities in both life expectancy and infant mortality.^{63,64}

Box 1: Poverty underpins adverse health outcomes

Poverty adversely affects health outcomes from the beginning of life. The adverse impacts of poverty in early years health are felt in adulthood, and ultimately lead to declining national health, wellbeing and prosperity.^{1,21} The total societal cost of child poverty in 2023 is estimated to be £39 billion,⁶⁵ with the number of children living in extreme poverty having tripled between 2019 and 2022.⁶⁶ Greater exposure of those living in poverty to health-damaging environments are driving stark differences in health and life outcomes:²¹

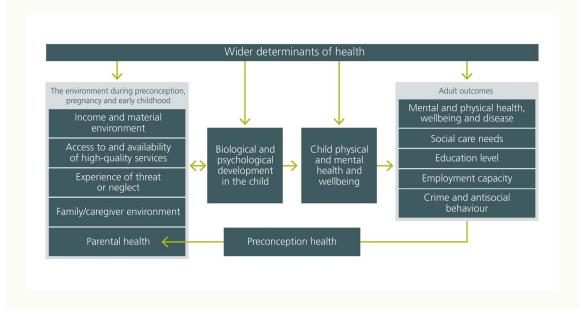
- For each increase in deprivation level, relative infant mortality risk increases by 10%.⁶⁷
- Children born into the poorest fifth of families in the UK are 12 times more likely to experience a series of poor health and educational outcomes by the age of 17, compared with more affluent peers 68
- Early years material deprivation puts children at a higher risk of premature mortality.
- Deprivation maps to school readiness, with the percentage of children achieving a good level of development by the end of reception decreasing in line with increased deprivation.⁷⁰
- Children who live in the most deprived areas are twice as likely to be obese than those in the least deprived areas.²⁹
- Lower household income is significantly associated with low uptake of the measles, mumps and rubella vaccine.⁷¹
- Communities with higher levels of socioeconomic deprivation are more likely to be exposed to higher levels of air pollution, and associated poor health outcomes.^{72,73}
- The prevalence of dental caries in 5 year olds is 2.5 times higher in the most deprived areas compared with the least deprived.³⁰

Recent global and national events, including the climate crisis, international conflict, the COVID-19 pandemic and the related cost of living crisis, alongside cuts to funding across the public health and research landscape, are driving a further decline in children's health and a widening of existing inequalities.^{74–77} For example, during the pandemic, children in the north of England were exposed to increased rates of parental depression and stress compared with before the pandemic, and lost more learning than the countrywide average.²¹ The loss of learning experienced is estimated to cost £24.6 billion in lifetime lost wages, and a further £13.2 billion as a result of the mental health conditions developed by children during the pandemic.²¹

Without enhanced focus on the new generation, there is a risk that health and productivity across the country will continue to decline, resulting in an accumulation of further challenges for the future. In this report, we set out the rationale and scientific basis for a strong, sustained policy focus on improving health in the early years, highlighting areas where the evidence points to effective and impactful interventions, to transform the future of our population. **Not only does each child have a right to a safe and healthy childhood, but their health and wellbeing is also the foundation for their health in adult life. Action taken now to improve health in the early years offers a powerful opportunity to benefit the nation, and secure a more prosperous economic future.**

Figure 1: The environment experienced during a child's early years has an impact on their biological and psychological development, in turn affecting their physical and mental health and wellbeing.

This lays down the foundations for health, wellbeing and other outcomes in adult life, which underpins the economic productivity of the nation.⁷⁸ Adult outcomes also contribute to the health of parents in the preconception period, which is crucial for the health of the next generation. This sets up a cycle of transmission across generations, which can be influenced through childhood health and wellbeing. Figure adapted from papers by Pickett *et al.*²¹ and Nelson *et al.*⁵ For a more detailed overview of the links between preconception health exposures and child and adult health, see figure 4 in Stephenson, J. *et al.* (2019).⁷⁹



Box 2: Lived experience perspectives

As part of this work, we sought the perspectives of those with lived experience. The time frames and resources of the project did not allow for consultation with children directly, and we sought their perspectives through parents and carers. We acknowledge this means that the direct perspectives of children are missing from this report.

We engaged with a small number of public contributors through interviews with eight individuals with varied lived experience as parents and carers, as well as two workshops – one with parents of children aged 0–5 years old and one with parents and grandparents of children over 5. Two experts by experience were part of the project Steering Group and the report was independently reviewed by two further experts by experience (for more detail, see the report preparation document). Several of the contributors we spoke to had professional experience within the early years sector, for example through charities and early years education. The following key themes emerged from the interviews and workshops:

- Support for families, parents and carers was felt to be inadequate. Those we spoke to
 found it unclear what support is available, where this can be accessed, and who best to
 turn to if support is needed. Support to build a nurturing environment in the early years is
 needed by mothers, fathers and other carers.
- Geographic variation in services and reductions in health visitor and Children's Centre services were felt to be adding to the difficulties in accessing them.
- Parents are not always equipped with knowledge of how different aspects of development (socio-emotional, cognitive, physical) contribute to their child's health during the first 5 years.
- There was a recognition that although early years experiences and circumstances are critical for long-term health, support and services for under-5s and their parents/carers are dwindling. Early years education was regularly highlighted as crucial for a child's development, even if attending a setting such as a nursery is not suitable for all children
- Other areas frequently raised were: oral health, vaccinations, nutrition, exercise, play, the importance of parental support groups, maintaining good mental and physical health in children and their parents/carers, better signposting of services, and empowering the voices of children. The impact of experiences *in utero*, such as poor maternal mental health, alcohol and substance abuse, and domestic violence, was also highlighted.
- Areas highlighted by those that we spoke to overlap with issues raised with us by
 policymakers. This shows that there is an awareness among policymakers of the problems
 facing the early years, but work remains to be done to address them. Some felt that the
 early years are not seen as a priority for Government

Why prioritise the early years?

If we get it right at an early age, it is so important. You can see the impact of it on long term health.

Public contributor

The early years, from preconception and pregnancy through to the first years of childhood, present a unique opportunity to impact the health of an individual across their whole life, as demonstrated by the science of the developmental origins of health and disease. Longitudinal cohorts show that at a population level, poor health in the early years is an important predictor of poor health in adulthood, 80–83 setting up a cycle of health decline that flows across generations. Many diseases have their origins during pregnancy and even before conception (see Box 3).

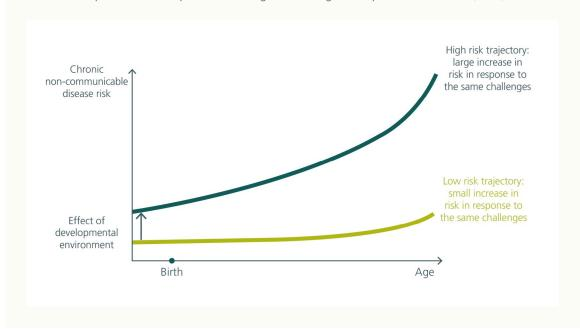
Box 3: The impact of preconception and pregnancy health

Interventions during preconception and pregnancy provide an important opportunity to improve a child's health during the early years, with impacts into adult life. Factors experienced during this window also relate to an individual's experience of the wider determinants of health, which are often outside their control. Parental diet, environmental exposures, and health behaviours during these periods can impact the development of diseases across the life course of the child, including cardiovascular and lung disease, diabetes, some cancers and mental disorders. Analysis from the Royal College of General Practitioners suggests that more than 9 in 10 women experience potentially modifiable preconception behavioural or medical risk factors for pregnancy. The report suggests that attention should be given to equipping primary care teams to help people receive the preconception care they need at the right time. Paternal health during this period also has important consequences for offspring development and long-term outcomes, although research in this area remains more limited. The link between health in pregnancy and lifelong health of pregnant women and their children was also highlighted in an Academy workshop on developing drugs for pregnancy-specific conditions.

The impact of factors that drive an increase or decrease in health is particularly profound during the early years, since it is during this period that development of brain architecture and other organ systems occurs.^{5,7} For example, the first two years of life in particular see a substantial increase in brain size, ^{89,90} as well as an exponential increase in the number of air sacs within a child's lungs.⁹¹ The way in which these systems develop is highly dependent on their environment as well as experiences of adversity in childhood, and can lead to disease development through mechanisms such as hormonal dysregulation, alterations in brain maturation, immune system misfunctioning and changes in metabolic health.^{5,7} In turn, this can have an impact on adult health outcomes. Overall, children growing up in a more challenging developmental environment are at increased risk of poor health during the rest of their life, compared with children who do not (see Figure 2).

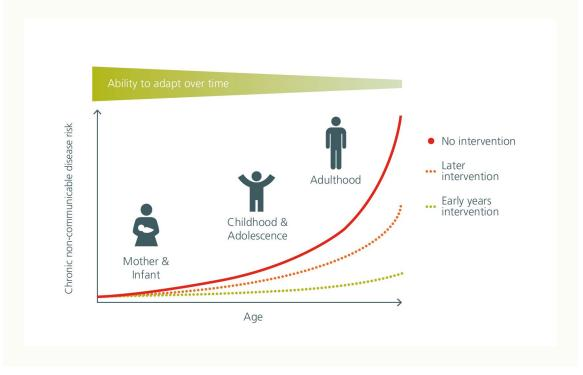
Figure 2: Visual representation of the effect of developmental environment on the risk of mental and physical disease across the life course, based on the theory of the developmental origins of health and disease.

Negative experiences during the early years lead to a higher-risk disease trajectory. This is established from before birth, with the environment during preconception and pregnancy making the first contributions towards disease risk across mental and physical health. These baseline inequalities are compounded throughout life. Figure adapted from Hanson (2019).⁶



The ability of a system to respond to factors in an individual's environment (known as developmental plasticity)⁷ reduces with time, meaning that the process of making changes also becomes more difficult over time (Figure 3). Conversely, this means that the early years provide a window where it is less challenging to influence the development of good health and avoid the greater challenge and expense of intervening later. All development builds on earlier development, and getting the early years right offers a fundamental opportunity to provide the foundation for future health, but it is crucial to continue acting beyond the early years to build on healthy trajectories, and to continue to improve the health of those who may not have experienced the best start in life. It is important to note that outcomes for children with chronic genetic conditions can also be positively influenced by early intervention in childhood.

Figure 3: A visual representation based on the theory of the developmental origins of health and disease, indicating that interventions in childhood are likely to be more effective at reducing the risk of developing a chronic disease across the life course compared with interventions in adulthood.^{8,9}



Data from the Royal Foundation and the London School of Economics show that the cost to society of addressing the issues that might have been avoided through action in early childhood is £16.13 billion each year (estimates from 2018/19). This includes the cost of school absences and exclusions, youth economic activity, children's social care, child injuries and mental health problems, crime and antisocial behaviour, and the long-term mental and physical health and social consequences of adverse childhood experiences.³⁹ The figure of £16.13 billion is likely to be an underestimate, as it does not include the later costs of failing to provide the right support early on, and also does not include the losses to the productivity and earnings of individuals over their lifetime. Nevertheless, this is equivalent to nearly five times the total annual spend in England on early education and childcare entitlements, and around 44 times the annual expenditure on specialist perinatal programmes.³⁹ The percentage of public expenditure on 0–5 year olds in the in the UK also lags behind the OECD average.⁹²

A number of programmes provide examples of the high rate of return on early years investment. In the United States (US), high-quality birth-to-five programmes for disadvantaged children, offering comprehensive developmental resources including nutrition, access to healthcare and early learning, can deliver a 13% per year return on investment through better outcomes in education, health, social behaviours and employment.⁴⁰ The return on investment in Chicago Child-Parent Centres, which provide education and family support to economically disadvantaged children through to third grade (age 8 or 9), has been estimated to be between \$1.35 and \$3.66 per dollar spent and could be higher if crime reduction, welfare and earnings are taken into account.⁹³ In the UK, evaluation of the Sure Start programme, which brought together in one place education, employment and health services for children under five and their families, in England between 1999 and 2010 found an increased prevalence of immunisations, a reduced probability of accidental injuries at age 3, lower body mass index (BMI), and better parent-reported health status by age 5.^{94–96} The programme was also associated with a reduction in hospitalisations in 11–15 year olds, equivalent to around 18,500 averted hospitalisations per year.⁴¹ This alone offset approximately 31% of the cost of programme provision.⁴¹ Sure Start spending was cut by over 60% between 2011 and 2019.⁹⁷ The current model of Family Hubs has followed but its impact has not yet been evaluated.

There is a wealth of evidence that supports the benefits of intervening in the early years (see Box 4 for some examples of reviews, programmes and policy reports that bring together this evidence). In the next section, we highlight some possible opportunities for intervention.

Box 4: Sources of evidence to support interventions in the early years

Child of the North – building a fairer future after COVID-19²¹

Securing our healthy future – prevention is better than cure 98

Early moments matter – guaranteeing the best start in life for every baby and toddler in England²⁴

A preconception care strategy⁹⁹

The best start for life – a vision for the 1,001 critical days 100

Big change starts small³⁵

Best beginnings in the early years – a proposal for a new early years guarantee to give all children in England the best start in life¹⁰¹

Rare Jewels – specialised parent-infant relationship teams in the UK³⁸

Nurturing care for early childhood development – a framework for helping children survive and thrive to transform health and human potential¹⁰²

<u>Understanding and supporting mental health in infancy and early childhood – a toolkit to support local action in the UK</u>¹⁰³

Evidence Briefs series on first 1001 days from The First 1001 Days Movement¹⁰⁴

Infant and early childhood mental health: the case for action 105

Best Start in Life – the first 1,001 days¹⁰⁶

Reducing inequities in health across the life-course – early years, childhood and adolescence¹⁰⁷

Developmental origins of health and inequality¹⁰⁸

The Childhood Policy Programme¹⁰⁹

Opportunities to intervene in the early years

In this section, we highlight drivers and opportunities for improving health in the early years, and provide case studies of impactful interventions across the following areas: brain development and childhood mental health; obesity and nutrition; infection and immunity; respiratory health; and oral health. These case studies are intended to give some examples of effective interventions that have been identified through our project. We provide these to illustrate some of the current evidence on how improvements to child health could be achieved. The topic areas we discuss were consistently raised in our research interviews with experts across a diversity of fields, and were also common themes from the targeted review of the economic impact of interventions in the early years that we commissioned (see Box 5).¹¹⁰ These health challenges also align closely with the core components of the WHO Nurturing Care Framework,¹⁰² as well as the NHS Core20PLUS5 approach for reducing health inequalities among children and young people.¹¹¹

The highlighted topics are not an exhaustive list of targets or interventions, and there are other areas that we do not cover in detail, such as hearing and visual impairment, allergies, cardiovascular health, genetic disorders, epilepsy, and injury prevention. The evidence we provide is intended to highlight the many opportunities where interventions can be made, to achieve improvements in key areas of child health. These areas, as well as upstream drivers and wider determinants of health, should be considered holistically to optimise a system-wide, interconnected approach to improving child health.

Indeed, to improve health in the early years, interventions are required both within and outside the health context. Interventions outside the health context include those related to income, housing, social care, education and the natural environment. There are likely to be synergies between individual policies, with the potential to impact more than one health area. This is particularly the case across interlinked disease areas where interactions between each condition negatively influence the other(s).¹¹² Likewise, benefits from health improvements can also be felt across multiple other sectors, including but not limited to employment, criminal justice and education.

Through our engagement, we heard about 'invisible groups'. In particular, we heard that many groups with additional needs and experiences do not have a voice and can be invisible to the system as a whole. This includes children in care and those without a family unit, children with one or more long-term conditions or disability, and those from ethnic minorities. The needs of different groups must be considered when developing policies in the early years. All children, no matter their background, should be able to access high-quality, supportive services in order to experience an environment that is conducive to the development of good health.

Box 5: Targeted review of the economic impact of interventions that aim to improve child mental and physical health

We commissioned York Health Economics Consortium (YHEC) to undertake a targeted review of economic evaluations of interventions during pregnancy and in children up to age 5 that aim to improve the mental and physical health of the child in the short and long term. The review highlighted that there are interventions that can be, or are being, implemented, often at a national level, that potentially give significant returns on investment. Interventions were identified across a range of settings, including the benefits of increasing breastfeeding, improving antenatal and child mental health, reducing dental caries, lowering parental smoking and decreasing obesity prevalence. While there were limitations to the scope of the review, the search provides a useful source of information on some of the effective interventions that can be applied to improve child health with consequent benefits to the health of the population and the economy. We highlight some examples throughout the sections below, and direct readers to the full report for a complete reference list of the studies captured by the search.¹¹⁰

Box 6: Evidence presented in this report

The evidence presented in this report encompasses a range of study types, including randomised controlled trials, observational studies and systematic reviews. Whilst the strength of the evidence may be usefully considered in a hierarchy that crudely ranks study designs by their ability to produce robust and reliable results, good judgement and critical appraisal of the evidence are still necessary.¹¹³ This includes ensuring that studies are designed appropriately to consider the challenges of understanding potential confounding factors and biases in associational data.¹¹⁴ In public health research in particular, there are often practical and ethical constraints which mean that observational studies are possible where randomised controlled trials are not. In these cases, data from well-designed, high-quality observational studies, where the risk of biases and confounding has been assessed and adjusted for, may be a valuable evidence base. In other cases, such data may highlight a research gap where further studies could be undertaken to shed more light on the causal or mechanistic underpinnings.

Brain development and childhood mental health

The early years are a crucial time for the development of the brain and mind. Beginning before birth, billions of connections are formed between different areas of the brain, building the foundations for the later connections that occur during lifelong cognitive development.¹¹⁵ The first two years of life in particular see substantial growth of grey and white matter as the brain increases towards its adult size.^{89,90} It is within this window that the brain is at its most adaptable, making it easier and more cost effective to intervene in earlier rather than later years.¹¹⁶

The types of environments and the quality of parental or carer care that young children experience have profound implications for their development. Although children's physiology is designed to withstand stress, 117 extreme stress during early childhood can disrupt neurological, metabolic and immunologic systems, leading to poor developmental outcomes. 5.7 The presence of consistent, responsive caregiving relationships supports the healthy development of a child's brain, 118 enabling optimal cognitive, emotional and social development. Ensuring parents are appropriately supported in this area is therefore crucial, as reflected by the public contributors we spoke to. The development of the brain in the early years can influence executive functions which are important for school readiness. 119 In England, data from 2021/22 show that nearly 35% of children at the end of reception year at school do not achieve at least the expected level of development in the early learning goals in the prime areas of learning (personal, social and emotional development; physical development; and communication and language) and in the specific areas of mathematics and literacy. 28

Children who are exposed to adversity in their early environments, including abuse, domestic violence, neglect and reductions in carer interactions are more likely to have alterations in brain and behavioural development. 120,121 In 2010, it was estimated that childhood adversity contributes to nearly one-third of adult mental disorder. 122 Experiences are not limited to the postnatal period, and prenatal development is also important. It is widely known that certain substances can have teratogenic effects (causing abnormalities or birth defects) on the developing foetus. For example, brain development is affected through exposure to alcohol, with foetal alcohol spectrum disorders estimated to affect around 3% of the UK population, although studies measuring prevalence are lacking. 123,124 Prenatal alcohol exposure is linked to learning difficulties and behavioural problems, mental ill health, increased risk of physical health conditions, 125 increased likelihood of entering the criminal justice system 126 and challenges with employment. 127

Many of the stresses that impact early brain development and childhood mental health are linked to a child's experience of deprivation during their early years. Poverty is linked to structural differences in several areas of the brain associated with school readiness, ¹²⁸ whilst household income is a robust predictor of antenatal maternal mental health and all child outcomes. ¹²⁹ Deprivation also maps to school readiness, with the percentage of children achieving the expected level of development in the early learning goals by the end of reception decreasing in line with increased deprivation. ⁷⁰ Childhood mental health conditions are also associated with a variety of future physical diseases, including liver and renal diseases, ischaemic heart disease, cerebral infarction, chronic obstructive bronchitis, lung cancer and dementia. ¹³⁰ This increased risk is associated with socioeconomic status.

Supporting parental mental health



Parental stress and how that impacts from *in utero* and right through those early years, I think that's something we don't recognise, appreciate, understand or choose to ignore.

Public contributor

Poor maternal mental health during pregnancy is linked to impairments in child cognitive and emotional development, with regions of the brain important for stress regulation and mood disorders found to be compromised in children exposed to maternal anxiety or depression during pregnancy.^{35,36,119} Although most parents with mental health problems provide good care for their children, poor mental health in either parent can, in certain circumstances, impact on their ability to provide the environment that a child requires for healthy brain development. This has been linked to impaired caregiving and language development,131 and childhood psychiatric disorders.132 There have been indications that treatment of maternal depression can positively affect the mental health outcomes of offspring, though the authors highlight the need for further high-quality research in this area to understand these effects. 133 It has also been shown that childhood adversity can be reduced through parent training programmes, home-based visiting programmes, school-based interventions and adult trusted support. 134 Higher levels of sensitive caregiving from mothers and fathers were found to be associated with markers of brain development (relating mainly to brain volume) in children. 135 Methods of working to promote attachment and attachment-related outcomes through parenting and home visiting programmes have been incorporated into the Government's Healthy Child Programme. 136 Better support for parental mental health, including during pregnancy, was raised in our engagement with public contributors. Some noted the negative perceptions associated with having poor mental health during this period, which deterred parents from speaking about it and seeking help.



Some parents feel they are ashamed to talk about [mental health] or it's a cultural thing and they're not allowed.

Public contributor

Children who are most disadvantaged, including those in care, often do not have a traditional family unit, therefore support through improved parental mental health may not be an intervention that reaches such children. This should be considered to ensure that all children, no matter their background, are prioritised for high-quality, supportive services, in order to experience an environment that is conducive to the development of good health in the early years.

Case study: Addressing postnatal depression – the POstNatal Depression Economic evaluation and Randomised (PoNDER) trial

The PoNDER trial of training health visitors to assess and deliver psychologically informed interventions showed reduced incidence of women with postnatal depressive symptoms.¹³⁷ As discussed above, poor parental mental health can have a negative impact on a child's brain development, therefore an improvement to maternal mental health would be beneficial to a child's health. Further evaluation showed that there was also an enduring preventative effect in women who screened negative for depression postnatally, showing that benefits were derived from the intervention across multiple groups.¹³⁸ The low-cost training for health visitors in this context was found to be cost saving, with the health and social care costs per individual receiving the treatment £72 lower than for those that did not receive the intervention.¹³⁹

Early childhood education and care settings



The positive side to the early years [childcare] is the personal, social and emotional aspect, like interactions, which is so important for our under 5s.

Public contributor

Early childhood education and care (ECEC) presents another critical setting for impacting a child's healthy brain development. Embedding support for self-regulation in the education of children in kindergarten (age 5–6) has been shown to positively impact executive functions (working memory, inhibitory control and cognitive flexibility), reading, vocabulary and mathematics skills. ¹⁴⁰ Support for self-regulation that was integrated across pre-school (age 4) and home environments was also found to increase academic achievement, decrease obesity and improve behaviour problems through to age 8 among ethnically diverse families from underserved, urban communities. ^{110,141–145} Economic modelling of this intervention suggested the potential for high return on investment if the early impacts on outcomes such as obesity were sustained to adulthood. ¹⁴⁶

In the longer term, expansion of early childcare provision has been shown to have positive effects on educational attainment and income (except for highest earners) at age 26–30 in Norway, 147 with high-quality ECEC provision linked with a reduction in wage inequalities in children from low-income families in the US. 148 Programme quality was also found to be particularly important. 149 In the UK, children were found to have better educational outcomes at age 5 if they spent more time in a setting with the highest inspection ratings. 150 In Greater Manchester, targets set to improve the quality of all early years settings have been linked to closing the gap in school readiness between the regional and national average. 1 The House of Commons Education Committee reported in its inquiry on support for childcare and the early years that whilst the majority of ECEC provision in England is good or outstanding, high staff turnover rates in formal settings affects young children, who benefit from consistent relationships with adult carers. 151

Across the UK, net childcare costs for couples ranked between 4th and 7th highest out of 30 OECD countries between 2018 and 2022, depending on the earnings of the couple.¹⁵² For lone parents, the UK ranked 16th. Whilst it has subsequently been announced that the entitlement to 30 hours free childcare per week will be expanded to all children under the age of five by 2025, there are concerns that this will not benefit those on the lowest incomes. One report estimates that 70% of high-income parents would be able to benefit, but only 2% of parents in the lowest income decile would able to access the expanded offer.¹⁵³ In addition, parents contributing evidence to the House of Commons Education Committee outlined the increasing challenges for parents to find ECEC places for their children as a result of the high rate of closures currently seen across the sector.¹⁵¹ The public contributors we spoke to as part of our work agreed that quality childcare and early childhood education was important, and highlighted the difficulties in accessing it.



You can see a difference [...] in other children who haven't had that exposure to good early childcare.

Public contributor

Breastfeeding

The Millennium Cohort study, following outcomes of children born across the UK between 2000 and 2002, found that at all ages, longer breastfeeding durations were associated with higher cognitive scores after accounting for the child's own characteristics.¹⁵⁴ Although the size of the effect on cognitive scores was smaller once adjusting for socioeconomic position and maternal cognitive scores, associations between cognitive scores and breastfeeding duration remained at ages 7, 11 and 14.¹⁵⁴ UNICEF's baby-friendly initiative provides a list of further research on the links between breastfeeding and cognitive development.¹⁵⁵ We highlight some of the barriers to breastfeeding in the section below on infection and immunity.

Obesity and nutrition

Obesity is becoming increasingly prevalent in children, ^{29,156} with nearly a quarter of children in England aged 5 years overweight or obese. ²⁹ Substantial inequalities exist, whereby children who live in the most deprived areas are twice as likely to be living with obesity as those in the least deprived areas. ²⁹ The 2019 Chief Medical Officer's (CMO's) report on solving childhood obesity highlights how the wider determinants of health contribute to the shaping of people's health, including obesity. ¹⁵⁷ Obese children are five times more likely to be obese in adulthood than those who are not obese, ¹⁵⁸ and therefore experience increased risk of cardiovascular disease, diabetes, musculoskeletal disorders and some cancers. ¹⁵⁹ In addition to this future risk, children with obesity are at increased risk in childhood of asthma, fractures, hypertension, early markers of cardiovascular disease, insulin resistance and psychological effects. ^{159,160} The strong correlation between socioeconomic status and childhood obesity persists with age and across generations, ¹⁶¹ with children of overweight or obese mothers much more likely to themselves have a high BMI and poor cardiometabolic health. ^{162,163} The cost of treating obesity-related ill health in England is projected to reach £9.7 billion per year by 2050. ¹⁶⁴

Improving physical activity



Our children's centre has given us a really solid foundation in terms of physical health, like understanding importance of physical activity and good nutrition — things like that I probably wouldn't kind of think as priorities or necessarily need to consider, are all delivered in a really age-appropriate way.

Public contributor

Lack of physical activity during the early years is a contributing factor in the development of childhood obesity.¹⁶⁵ During the early years, active play is a key pathway to physical activity, which also contributes to mental and social aspects of growth and development.^{166,167} The importance of exercise was frequently highlighted by the public contributors that we spoke to.

Case study: Interventions promoting healthy eating and active play

The Romp & Chomp intervention took place in a large regional city in Australia and involved 12,000 children between 0 and 5 years old. It was designed to increase the capacity of the area to promote healthy eating and active play in early childhood care and educational settings in order to achieve healthy weight in children under 5 years of age. The project's objectives were to promote: 1. Daily active play; 2. Daily water and fewer sweet drinks; 3. Daily fruit and vegetables; 4. Less screen time (TV or DVD time). The intervention led to a reduction in obesity and an improvement in young children's diets.

Analysis of the potential to deliver the intervention across the country suggested that it could be cost effective when delivered at scale. ¹⁶⁹ It should be noted that the costs are high and the quality-adjusted life year (QALY) gains are relatively small. However, the economic analysis undertaken looked only at the mid-term quality of life impacts (within the first 15 years of life), and evidence suggests that the detrimental health impacts of an unhealthy BMI in childhood are likely to manifest into adulthood. ¹⁶⁹ Modelling capturing the potential longer-term health benefits and healthcare cost savings of obesity prevention in early childhood suggests that healthcare cost-savings peak around the time children reach their late 60s to early 70s, ¹⁷⁰ age ranges not covered in the analysis of the Romp & Chomp intervention. ¹⁶⁹

Evaluation has also been undertaken of the Carolina Abecedarian Project, which was an integrated intervention conducted on four cohorts of disadvantaged children born between 1972 and 1977, and included a period of social and cognitive stimulation interspersed with caregiving and supervised play throughout a full eight-hour day between birth and age 5. Findings saw improved trends in body mass measurements, which persisted into adulthood,¹⁷ with longer-term economic forecasting on the life-cycle benefits and costs of the programme estimating a 13.7% rate of return on investment.¹⁷²

Improving nutrition



Food and all of that, really does go back to the main crucial part that is the brain development for these children.



Once they've eaten, they can learn and play.

Public contributor

Public contributor

Nutrition plays a crucial role in the development of obesity. Poor diet quality in early childhood is associated with increased obesity risk in later childhood.¹⁷³ Increased food insecurity is linked to poorer quality dietary intakes in mothers and children,¹⁷⁴ with better diet quality in young children also associated with their greater exposure and access to healthy food outlets,¹⁷⁵ which are less common in the most deprived areas.¹⁷⁶ Consumption of sugar-sweetened beverages is also highest in deprived areas,^{177,178} and is associated with weight gain and obesity in children.¹⁷⁹

The Government's Soft Drinks Industry Levy saw a 46% decrease in average sugar content of those drinks subject to the levy,¹⁸⁰ and has been estimated to have prevented around 5,000 cases of obesity in Year 6 girls (aged 10–11) across all socioeconomic groups.¹⁸¹ The importance of nutrition was repeatedly highlighted in our engagement with public contributors.

Maternal nutrition also impacts on childhood diet quality. Poor maternal diet quality in pregnancy is associated with poor diet quality during the early years of their child's life, increased child adiposity (body fat) and increased child BMI.¹⁸² Maternal nutrition preconception and during pregnancy has also been shown more widely to affect a child's mental and physical health.^{183,184,185,186} A recent trial found that improving diet quality in mothers through preconception and antenatal nutritional supplementation reduced the risk of rapid weight gain in their children in the first year of life, as well as the risk for high body mass index at two years.¹⁸⁵ Emerging evidence also suggests that paternal BMI affects offspring risk of obesity, with both maternal and paternal BMI found to be independently associated with offspring weight.¹⁸⁷ The intergenerational aspects of obesity were also raised in discussions with public contributors.



If they start eating good healthy food [...] eventually there's a good eating habit, it's not just being healthy, it's learning a good habit of understanding that eating good food is important.

Public contributor

More widely, the quality of early years nutrition has additional impacts on health. For example, folic acid supplementation during pregnancy has a preventative effect on neural tube defects in the child, which cause lifelong disabilities, miscarriages, stillbirths and neonatal deaths. Full fortification of flour with folic acid in the UK to levels beyond those currently implemented in other countries could safely prevent 80% of neural tube defects in babies. Preastfeeding also has many additional benefits on health, which are discussed below in the section on infection and immunity.

Case study: Improving children's diet – the Healthy Start scheme

Inequality remains a key driver of nutrition quality, which the Healthy Start scheme aims to tackle. Healthy Start is an NHS scheme that helps pregnant women, new parents and their children in England and Wales to eat healthily. For those receiving a qualifying benefit and who are pregnant (from 10 weeks) or have parental responsibility for at least one child under the age of 4, the scheme offers a prepaid card towards the cost of foods such as milk, fruit and vegetables. The card can also be used to collect Healthy Start vitamins to support pregnancy and breastfeeding, as well as vitamin drops for babies and young children up to 4 years old. Healthy Start was introduced to provide a nutritional safety-net and improve access to a healthy diet for low-income families. However, there are concerns around uptake of the scheme amongst eligible parents, and the value of vouchers given increasing food prices.^{190,191} Although initial analyses showed positive impacts of the scheme in increasing spending on fruit and vegetables,¹⁹² analysis in 2021 did not find evidence of increased fruit and vegetable purchasing with scheme participation.¹⁹³ However, an intervention piloted in England which topped-up Healthy Start vouchers with an additional £2 that was redeemable only against fruit and vegetables led to increased fruit and vegetables purchased.¹⁹⁴ Notably the redemption of top-up vouchers was positively correlated with deprivation status.¹⁹⁴

Infection and immunity

Children are born with an immature immune system which develops as they grow to protect against infection. The early years are a key window for immune system development,¹⁹⁵ which was recognised by the public contributors we spoke to.

Improving vaccination rates

Vaccination plays a key role in ensuring children are protected against a range of serious infections. The importance of vaccinations in early childhood was frequently raised in our engagement with public contributors. Since a measles vaccine was introduced in the UK in 1968, it is estimated that 20 million measles cases and 4,500 deaths have been averted. Childhood vaccination coverage in the in the UK has been decreasing in recent years, with 2021–2022 data reporting that the majority of routine vaccination programmes do not meet the 95% coverage target set by the WHO. Segional variations in uptake were also present. In 2019, the UK lost its measles-free status from the WHO, just 2 years after originally eliminating the disease, although this was regained in 2021 based on a significant decline in measles circulation globally due to the COVID-19 pandemic. MMR vaccination coverage in England has fallen to the lowest level in a decade, leading to increased risk of a measles outbreak, particularly in London where coverage is lowest, and the need for costly catch-up vaccination campaigns. The threat of outbreaks without improvement in access in London was highlighted by the UK Health Security Agency (UKHSA) in 2023.

More needs to be done to ensure that routine childhood vaccinations are administered. A survey of parents by the Royal Society for Public Health found the greatest barriers to vaccination were the timing and availability of appointments, and childcare duties (although the respondents were not representative of a diverse population).¹⁹⁹ Healthcare workers raised similar concerns.¹⁹⁹ Several interventions to improve vaccination rates have been evaluated, with call/recall strategies seemingly the most effective, and this approach was recommended in 2019 vaccine uptake guidelines.^{200,201} There is also a focus on increasing maternal vaccination before and during pregnancy, which provides important protection during the first months of a baby's life before they are able to receive their own vaccinations.

Case study: Maternal vaccination for Group B Streptococcus (GBS)

GBS is a common bacterial pathogen that can infect pregnant women and their babies. GBS infection causes a considerable burden of sepsis and meningitis and is also associated with stillbirth and pre-term birth.²⁰² Several vaccines against GBS for use during pregnancy are being developed and initial studies suggest that maternal immunisation is expected to avert a substantial burden of death and disability in children. This is also expected to be cost effective, even with a relatively high vaccine price ²⁰³

Breastfeeding

Breastfeeding plays a key role in developing the immune system in the early years by providing a plethora of biological molecules that directly contribute to the immune system, such as antibodies, and factors that modulate development, such as establishment of the microbiome.²⁰⁴ Breastfeeding helps protect against acute childhood conditions.²⁰⁵ Quantitative models have found that, assuming a moderate increase in breastfeeding rates (45% of women exclusively breastfeeding for four months, and 75% of babies in neonatal units breastfed at discharge), every year there could be substantial reductions in gastrointestinal disease, respiratory disease, otitis media and necrotising enterocolitis, with combined savings across hospital admissions, GP consultations and treatment costs conservatively estimated to be over £17 million per year (analysis published in 2012).²⁰⁵ There is also some evidence of breastfeeding being associated with improved cognitive outcomes, reduced early years obesity and reduced sudden infant death syndrome.²⁰⁵ Benefits to mothers are also observed, with breastfeeding associated with reduced rates of breast cancer, as well as likely indications of protection against ovarian cancer and type 2 diabetes.²⁰⁶ Quantitative modelling of savings due to reduced breast cancer rates suggests that if half of those mothers who currently do not breastfeed were to do so for up to 18 months in their lifetime, there could be an incremental benefit of more than £31 million over the lifetime of each annual cohort of first-time mothers.²⁰⁵

The UK breastfeeding rate remains one of the lowest amongst comparable high-income countries, ranking 15th out of 19 countries, ¹⁴ and currently around 40% of infants in England are not breastfeed at all (data from 2022–2023 quarterly breastfeeding rates).²⁰⁷ The Lancet's breastfeeding series emphasises that breastfeeding is not the sole responsibility of women and that overcoming the cultural and practical barriers to breastfeeding is an important societal responsibility.²⁰⁸ It also highlights that action is needed to tackle the structural barriers to breastfeeding resulting from gender inequities, the lack of consistent quality care in the healthcare environment, adverse sociocultural infant feeding norms and embedded inequalities, and poor accommodation of women's reproductive rights in the labour market. Integrated interventions targeting all levels of the breastfeeding environment from economic and social, across healthcare services, family, community and workplaces, to individual mother-infant relationships, are discussed in the series.²⁰⁸ The public contributors that we spoke to recognised the benefits of breastfeeding and the need for support to establish and continue breastfeeding, which isn't always straightforward.



Found breastfeeding harder than I could have imagined, it really hurt, but I had a really good health visitor, she only came round once but I had a community to draw on so I asked other women and so I was able to do it and I was really pleased I could do it. I think breastfeeding is really important, but I think that women have to be supported through it.

Public contributor

Case study: Increasing breastfeeding rates

Data from mothers in Scotland have shown that the length of time taken for maternity leave corresponds with the duration of breastfeeding, suggesting that more flexible working conditions and more generous employment leave could help increase and prolong breastfeeding among working mothers.²⁰⁹ In separate analysis, a cluster randomised clinical trial in England found that financial incentives were linked to a modest but statistically significant increase in breastfeeding prevalence at 6 to 8 weeks in areas where breastfeeding rates were below 40%.²¹⁰

In 2019, a lack of breastfeeding was estimated to result in global economic losses of about US \$341.3 billion annually, or 0.70% of global gross national income, through lost earnings due to child and women's mortality, as well as through cognitive losses.²¹¹ In a UK setting, at 2009–2010 values, increasing the duration of breastfeeding would be expected to save at least £42 million annually through reductions in gastrointestinal and lower respiratory tract infections, acute otitis media in infants, necrotising enterocolitis in pre-term babies and breast cancer in women.²¹²

Respiratory health

The early years encompass a crucial period of lung development. Disruption during this time has been shown to reduce lung function in later life.²¹³ A recent study spanning over seven decades has found that those who contracted a lower respiratory tract infection during early childhood had a greater risk of dying from respiratory disease by age 73 years than those who did not, accounting for one-fifth of such deaths.²¹⁴ Prenatal factors also affect respiratory health in later life, with nicotine exposure, maternal malnutrition and vitamin deficiencies, alcohol exposure, and air pollution exposure all shown to impact structural lung growth.²¹³

The example of chronic respiratory diseases shows how earlier treatments during childhood can avoid greater cumulative damage than if chronic conditions are left untreated for longer. In the case of cystic fib osis, earlier interventions have resulted in better physical and mental health outcomes, ^{215,216} as well as reduced health resource usage.²¹⁷

Reducing tobacco smoke exposure

Exposure to tobacco smoke in infancy is linked to an increase in lower respiratory diseases, asthma and impaired lung function.²¹⁸ In addition, it is estimated that each year in England and Wales, 17,000 young people take up smoking by the age of 15 as a result of exposure to household smoking in early childhood.²¹⁹ Given that in England 14% of women are smokers at conception, interventions to support smoking cessation in pregnancy offer a valuable opportunity to reduce smoking exposure in children.²²⁰ Schemes such as MiQuit (a 12-week programme of tailored text messages in addition to normal NHS smoking cessation support) and offering financial incentives for pregnant women to stop smoking were both found to increase rates of quitting. Economic modelling also suggests that both interventions could be cost effective through lifetime improvements to mother and child health outcomes.^{110,221,222} The Government's proposals to create a smoke free generation through legislation that restricts the sale of tobacco could also positively impact on child respiratory health.^{223,224}

Reducing air pollution

There are clear links between air pollution exposure in the early years and childhood asthma cases,³² with childhood asthma linked to reduced adult lung function, and higher risk of chronic obstructive pulmonary disease (COPD).²²⁵ Communities with higher socioeconomic deprivation, or communities with a higher proportion of people from a non-white ethnic background, are more likely to be exposed to higher air pollution.⁷² Initiatives to improve air quality will help to improve respiratory health in both the immediate and longer term.

Case study: Improving air quality - clean air zones

In Bradford, pollution has been shown to be linked to 33% of childhood asthma cases, ³² lower birth weight, ²²⁶ higher blood pressure in children aged 4–5, ²²⁷ childhood obesity aged 6–11, ²²⁸ poorer cognitive ability at age 5, ²²⁹ and biological ageing in children aged 8, ²³⁰ illustrating how an intervention to address pollution benefits multiple health areas. To reduce air pollution in Bradford, a daily fee is operated for entry to a clean air zone by more polluting commercial vehicles such as buses, vans and taxis. ⁷³ To mitigate the impact of this charge on the taxi trade for families already on a low income, £30 million of funding has been provided to support vehicles upgrading to compliant standards. ⁷³ Evaluation of the impact of this scheme is ongoing. In London, exacerbation of asthma by air pollution is estimated to lead to 7% of asthma hospital admissions in children, ²³¹ whilst long-term exposure to air pollutants during pregnancy is associated with an increased risk of low birth weight. ²³² Evaluation of the London Low Emission Zone (LEZ) found that it reduced respiratory problems such as asthma and bronchitis by 8% in the second stage of its introduction. ²³³ Cost benefit analysis of LEZ-type policies suggests that they offer good value for money, with savings of more than £963 million indicated in Greater London. ²³³ Separate analysis has shown that meeting climate change targets through achieving the WHO interim target on air pollution for fine particulate matter could lead to children across the UK suffering 388,000 fewer asthma symptom days. Total health and economic benefits across children and adults of reducing air pollution in the UK are valued at £383 billion between 2018 and 2134, with 11.5 million life years gained across the UK population in this time ⁴⁵

Oral health

Nearly a quarter of all 5 year olds in England have tooth decay,³⁰ and almost 9 out of 10 hospital tooth extractions among children aged 0 to 5 years are due to preventable tooth decay.¹⁹ Tooth decay is also the most common reason for hospital admission in children aged 6–10 years old.³¹ The prevalence of dental caries is strongly correlated with socioeconomic status, with 13.7% of 5 year olds living in the least deprived areas having cavities, compared with 34.4% of those living in the most deprived areas.³⁰ Early childhood caries can lead to pain, infections and difficulties with eating, sleeping and socialising, impacting across other areas of early development.²³⁴ Furthermore, observational data suggest that children with dental caries are three times more likely to have caries in their adult teeth, highlighting the potential longer-term benefits of good oral health habits in childhood.²³⁵ The cost to the NHS of treating oral conditions is about £3.4 billion per year.¹⁹ Poor dental hygiene in early childhood was raised as an issue in our interviews with public contributors.



At the nursery [there are] quite a few children with poor dental hygiene.

Public contributor

Regular toothbrushing

Regular and effective toothbrushing is a key factor in children's oral health. However, children in more deprived areas are less likely to brush their teeth at least twice per day, ²³⁶ and Public Health England (the functions of which have now been assumed by the Office for Health Improvement and Disparities (OHID) and UKHSA) recommended supervised tooth brushing in targeted childhood settings. ^{237,238}

Case study: Improving oral health – the ChildSmile programme

ChildSmile, a community-based child oral health improvement programme, was designed to improve the oral health of children in Scotland and reduce inequalities in both dental health and in access to dental services by shifting the balance of care towards more preventative and anticipatory care and promoting health from infancy.²³⁹ The multicomponent intervention included a daily toothbrushing programme for 3 and 4 year olds attending nursery, and for those in the first and second years of primary school in disadvantaged areas, support registering with a dentist provided in a nursery or school setting, sessions for families including dietary advice and toothbrushing demonstrations tailored to the needs of the child, and family support on good oral health via a Dental Health Support Worker.²³⁹ The implementation of the nursery supervised toothbrushing programme was associated with a reduction in dental caries.²⁴⁰ Estimations of the costs of the programme and the costs of dental treatments found that the NHS costs associated with dental treatments for 5-year-old children decreased over time. In the eighth year of the toothbrushing programme, the expected savings were more than two and a half times the costs of implementation.²⁴¹

Breastfeeding and diet

Breastfeeding is associated with reduced risk of dental caries in children breastfed up to the age of 12 months, likely due to breastmilk increasing enamel calcium content.^{242,243} Notably, infant formula reduced both calcium and phosphorous enamel content and may contribute to enamel damage.²⁴³ Improving breastfeeding rates, as discussed above in the infection and immunity section, would have an additional benefit on oral health. Early introduction of dietary sugars, including through sugar-sweetened beverages, has been shown to be associated with increased incidence of dental caries.²⁴⁴ Recent evidence indicates that sugar consumption may explain a possible effect of prolonged breastfeeding on the increased risk of dental caries, indicating the importance of interventions to reduce sugar consumption in the early years, alongside interventions to support improving breastfeeding rates.²⁴⁵

Water fluoridation

Water fluoridation is a well-evidenced intervention to improve oral health.⁴³ According to the Government's 2022 report, 5 year olds in areas of England with higher water fluoride concentrations are around 60% less likely to have dental caries and be admitted to hospital to have teeth removed due to decay than those in areas with low fluoride concentration.⁴³ Around 1 in 10 people in England currently have fluoride added to their drinking water, and children aged 5 in areas with a fluoridation scheme are also less likely to experience cavities and undergo hospital admission for tooth extraction.⁴³ In areas of high deprivation, water fluoridation is calculated to offer a return on investment of £35 for every £1 spent.⁴²

Priorities to address

Priority 1: Implement effective interventions and policies to improve child health and wellbeing and promote research to identify further approaches



There is substantial evidence identifying the areas for intervention to improve child health and wellbeing. In our report we have focused on the following areas where we believe action can be taken quickly, though these are not exhaustive: supporting emotional and cognitive development, tackling obesity, improving vaccination take-up and immunity, supporting breastfeeding, enhancing air quality and promoting oral health. Evaluated interventions in some of these areas already exist, as discussed above. Other reports have highlighted the importance of addressing the wider determinants of health, including child poverty, which should also be considered as they could impact on a range of outcomes, across physical and mental health and beyond.²¹ We recommend that in all UK nations, Government, the NHS and local authorities, work together to implement proven interventions to improve child health and wellbeing at scale and to a high quality.

The National Institute for Health and Care Research (NIHR) recently announced funding to further develop the economic case for early intervention.²⁴⁶ This is a welcome step to further identify the potential economic benefits of intervention in the early years. We have anecdotally, but consistently, heard that funding for research into child health exists but is limited in the early years. For example, in 2018 just 2.1% of all public and charitable health research spend in the UK was on reproductive health and childbirth, and this had decreased as a proportion of total spend since 2009/10.²⁴⁷ In Australia, 27% of research funding from the National Health and Medical Research Council between 2013 and 2022 was allocated to child health research.²⁴⁸ We have been unable to source a comparable figure, but the Royal College of Paediatrics and Child Health's (RCPCH's) analysis of UK health research figures estimates that just 5% of the UK's health research spend focuses on the health of children and young people (personal communication). There has also been a decline of 13% in the already small number of clinical academics working in paediatrics and child health (positions at Professor, Reader/Senior Lecturer and Lecturer levels), currently at 210, compared to 241 in 2004.²⁴⁹ This reflects the wider trend in declining numbers of clinical academics, a theme explored by the Academy in its 'Future-proofing UK health research' report.^{249,250}

Further research into specific interventions and policies to improve health in the early years is vital, and input from policymakers would prove beneficial in guiding research questions to ensure that the most pressing issues are addressed as a priority. Such research would also inform existing areas of research interest (ARIs) related to child health across Government departments, such as the Department of Health and Social Care (DHSC) on early action to prevent poor health and reducing pressures on the NHS and social care, the Department for Transport (DfT) on the health benefits of active travel, the Ministry of Justice (MoJ) on offending risk and child developmental outcomes, and the Department for Work and Pensions (DWP) on child maintenance arrangements and the wider welfare system, to name a few.²³ We recommend that, in all UK nations, the Government, NHS, local authorities and research funders work together to support further collation of evidenced, cost-effective interventions and policies, and evaluate new interventions and policies. We also recommend further investment in research into improving health in the early years. In particular, ongoing research to understand causal pathways leading from exposures in early development to later health risks and to identify effective interventions and policies is necessary, including for emerging threats to child health.

Priority 2: Establish a unifying vision across Government for the early years to overcome policy silos



Health is not determined by a single factor but is the result of overlapping influences such as the food we eat, the air we breathe and where we live. Because of this, major child health challenges cannot be tackled through individual interventions or by individual sectors. Instead, a suite of cross-sectoral interventions and policies is needed that includes health (which we have focused on in this report), education, housing, income protection and the environment. Despite opportunities to intervene across multiple areas, we have heard from stakeholders that policy in the UK is often siloed. Cross-department working in child policy is necessary and would be particularly beneficial where the underlying determinants of health are the responsibility of other departments, such as housing, welfare, transport and education. In all UK nations, we recommend the development of a unifying vision across Government that prioritises early years health and wellbeing. OHID, supported by the Cabinet Office and working with the CMO, as well as the networks of Chief Scientific Advisors and Permanent Secretaries across Government, could initiate this joined-up approach to improving child health.

The Academy has previously called for the use of broader health evidence in the development of policies across Government departments to maximise the benefits to health and the economy.²⁵¹ A unifying vision would promote the use of evidence related to child health in all policies. It would also support the coordination of resources across departments. This is especially important in instances where spending in one Government department might be beneficial to a different department. The Sure Start programme described above was introduced in 1998 as a multi-departmental programme, and the current model of Family Hubs is a joint programme between DHSC and the Department for Education (DfE). 252,253 We are also aware of examples of resource coordination outside the sphere of child health. For example, the implementation of Employment Advisers in NHS Talking Therapies led to improved employment outcomes, leading to expansion of the programme with resource from DHSC, NHS England and DWP.^{254,255} The Work and Health Unit, sponsored by DHSC and DWP, and led by OHID, is another example of a joint working and resourcing mechanism and aims to improve the health and employment outcomes for working age people who have, or may acquire, a disability or health condition. Such cross-working and cross-subsidy of programmes would ensure that departments are recognised for implementing child health policies that have a broader set of health and associated benefits. Crucially, any policy or interventions should be iterative, embedding learning and evaluation to ensure interventions are impactful and cost-effective (see Priority 4, below).

Ongoing commitments from consecutive Governments in all UK nations is needed to make child health a priority and improve outcomes for children. The concept of unifying children's policy development across Government has been outlined by many organisations. For example, UNICEF, the Royal College of Psychiatrists (RCPsych) and RCPCH are all calling for a cross-government strategy for early childhood. ^{24,98,105} Other mechanisms to coordinate cross-government working in child health exist and are outlined in Box 7. Despite differences in health systems and populations across the UK nations and internationally, these examples demonstrate that there are opportunities to share learnings to improve child health both in the UK and globally. We note that although this document focuses on the UK, many of the principles are also applicable in international contexts and the Academy encourages the Foreign Commonwealth and Development Office to engage with this as part of a cross-government discussion.

Box 7: Examples of initiatives to prioritise and coordinate cross-government working in children

- The Welsh Well-being of Future Generations Act: the Act gives a legally-binding
 common purpose with seven wellbeing goals for national Government, local Government,
 local health boards and other specified public bodies in Wales. It details the ways in which
 they should think about the long-term impact of their decisions, to work better with
 people, communities and each other, and to prevent persistent problems such as poverty,
 health inequalities and climate change.²⁵⁶
- Scotland's Minister for Children, Young People and Keeping the Promise: this junior ministerial role has responsibility for the early years, child protection, creating positive futures, and for keeping 'The Promise' to ensure children grow up loved, safe and respected. The role supports the Cabinet Secretary for Education and Skills and directly reports to the First Minister on The Promise.²⁵⁷
- The Chile Crece Contigo (Chile Grows with You) initiative: this initiative was enshrined into law in 2009 to provide a universal platform to support early child development and has continued to progress despite changes in the Chilean Government.²⁵⁸
- Abu Dhabi's Early Childhood Authority: a Government body aiming to promote child development across health, child protection, family support and education in the early years.²⁵⁹
- Singapore's task force on Child and Maternal Health: this task force has been
 established in Singapore to drive improvements in child health and is responsible for
 addressing challenges related to children's policy.^{260,261}
- A proposed 'Health and Prosperity Act': although not enacted, the Institute for Public Policy Research (IPPR) Commission on Health and Prosperity has recently proposed that the UK Government introduces a new Health and Prosperity Act to ensure health is considered across all Government policy development.⁷⁸ This would include introducing a 'healthy lives mission' for the UK; a new legislative body the Committee on Health and Prosperity modelled on the Climate Change Committee and designed to independently advise on the mission and hold Government accountable to it; a 'what works' centre focusing on interventions that support the health of the public; and dedicated funds to translate evidence into practice and provide a reliable source of long-term capital for health-creating innovations. With a focus on children, this type of mechanism could seek to ensure a long-term cross-government commitment to improving child (and adult) health.

Priority 3: Address the decline in the child and family health workforce and fragmentation across sectors to deliver effective services for children





Our local children's hospital [...] was really backed up, so he had to have surgery [in another city two hours away] to get it done quicker. It was really hard on him.

Public contributor

The NHS, local authorities and community care all have a significant role to play in supporting families – including mothers, fathers, carers and siblings. However, the system is siloed, fragmented and overstretched, as reflected on by key stakeholders we spoke to, including public contributors, making it difficult for parents to access services in early childhood and for service professionals to act on family health and care issues in a timely manner. For example, prior to the recent NHS reforms and the scale up of Integrated Care Systems (ICSs), in 42% of Clinical Commissioning Group areas in England children and young people's mental health services would not accept referrals for children aged 2 and under, despite the services nominally covering ages 0–18. NICEF is calling for a Baby and Toddler Guarantee to ensure all families with young children can access support services, such as maternity, health visiting and mental health services. Hubs and Start for Life programme aims to provide a physical space for those seeking advice on child and family health, parenting, finances, training and employment. However, as mentioned above, this has not yet been evaluated.



If you look back 20 years ago [...] [and] even leading up to COVID [...] [services] started to get really reduced in the healthcare sector [...] parents are coming through to me now saying that they're on their own [...] and it is a really scary place for parents.

Public contributor

There is a critical opportunity in the development of ICSs to coordinate work around the early years across the NHS, community care and local authorities in England. We are pleased that leads for children have been assigned in each Integrated Care Board (ICB), and they have a duty to set out steps to address the needs of children and young people in their joint forward plans. We understand there is ongoing work within NHS England investigating how best to implement early years policy in these plans, which should address the acute pressures faced by existing child health and care services and consider preventative approaches to improve the health of future generations. We are aware of the Barnardo's Health Equity Collaborative which aims to gather insights into the challenges facing children's health at a local level and shape the way ICSs can address them.²⁶²

The paediatric and family health workforce is made up of many professions, including paediatricians, children's nurses, primary care workers, midwives and allied health professionals. The demand for child health services is higher than its capacity, with estimates from the RCPCH stating that a minimum of 856 extra paediatric consultants are needed in the UK.²⁶³ The Nursing and Midwifery Council has reported that between 2022 and 2023 the number of children's nurses in the UK has grown by 3.5% (from 55,062 to 57,014).²⁶⁴ It should be noted that the RCPCH has previously reported that there is significant geographical variation between the four nations (as well as within nations) and found that overall, between 2009 and 2019, child health nursing numbers have largely declined in England but increased in Wales and Northern Ireland (with no comparable data available for Scotland). Over that period, England saw a decline in all nursing numbers, with the exception of children's nurses in hospital, whereas Wales and Northern Ireland both, by and large, saw slight increases in child health nursing professionals between 2013–2019 and 2009–2019 respectively.²⁶³

Midwives are critical providers of care for pregnant women and continuity of midwifery care has been shown to reduce pre-term birth by 24%.⁴⁸ The number of midwives on the UK's Nursing and Midwifery Council register increased by 3.9% between 2022 and 2023 (from 40,163 to 41,716).²⁶⁴ However, the Royal College of Midwives has found that between 2019 and 2023, the number of midwives rose just 1.1% in England, with only 247 additional midwives.²⁶⁵ This increase has not kept pace with demand and the Royal College of Midwives reports a shortage of 2,500 full-time midwives in England.²⁶⁵

Health visitors are key to supporting families in the early years of a child's life, including through the Government's Healthy Child Programme. Health visitor workforce in England has decreased by over a third (37%) since 2015 due to decreases in the Public Health Grant and a reduction in health visitor training places. Health Visitor training places. Health Visitor working full time was 409 children per health visitor, compared to the recommended maximum of 250. Programisations such as the Institute of Health Visiting are calling for investment in the sector to increase the numbers of health visitors. Others we spoke to have suggested that health visitors should closely integrate with primary care to better inform health referrals and prescriptions when necessary.

We recommend that, in all UK nations, Government, the NHS and local authorities work together to address the decline in child and family health workforce.



[We are] not always sure we can go to the health visitor, [...] assume we should try the doctor. We phone the doctor who says you need to speak to your health visitor.

Public contributor

Priority 4: Collect, improve access to and link a broader range of data to facilitate research into interventions and policies that improve child health and wellbeing and their effective implementation



The UK has excellent national data assets but these are not often utilised to their full potential. Improved collection of and access to a broader range of qualitative and quantitative data across the life course on health, education, household income, social care, criminal justice and the environment offers enormous opportunity to further understand the drivers of child health, model long-term trends and identify opportunities for improvement. Governance and infrastructure issues cause delays in accessing data to monitor and evaluate interventions and support decision-making. The Academy has called for improved data collection and management on the wider determinants of health and health metrics at local, regional and national levels. We call upon departments of health and public health bodies in all UK nations to review the existing mechanisms for collecting, accessing and linking data on the wider determinants of child health and wellbeing.

There are several UK initiatives seeking to improve access to and use of data to improve health, including in the early years (see examples in Box 8). Coordination and expansion of these initiatives could support the development of a wide range of interventions to improve child health.

Linking data across sectors (health, education, income, social care) throughout the life course is challenging and some have suggested that a consistent, unique 'child identifier' assigned at birth could help to track and provide better data for monitoring of health, education and other outcomes in adulthood.²⁴ Others have suggested using the existing NHS number (or Community Health Index number in Scotland) as a unique identifier.²⁷⁶ However, there are challenges around the establishment and use of unique identifiers which must be explored to protect the privacy and security of children. We heard that there has been some success in using Unique Property Reference Numbers to bring together pseudonymised data for households to identify those in need of intervention and inform service delivery – for example, those eligible for Healthy Start vouchers that may not have claimed them.²⁷⁷ Unique Pupil Numbers could also be used to link to school data.²⁷⁷

When implementing interventions to improve child health, it is also vital that data are collected to enable their evaluation. We recommend that Governments in all UK nations ensure that interventions and policies to improve child health and wellbeing are formally evaluated in accordance with the Government's Magenta Book to ensure they are impactful and cost effective. ²⁵ As outlined under Priority 2 above, identifying appropriate measures for outcomes could be useful in terms of recognising how they are interlinked and in turn could inform Government departmental budgets.

Box 8: Examples of UK initiatives to improve access to and use of data to improve health, including in the early years

- The Education and Child Health Insights from Linked Data (ECHILD) project links data to better understand how education affects children's health, and how health affects children's education ²⁶⁸
- The Early Life Cohort Feasibility Study aims to collect data on the new generation of UKborn babies in their first year of life, including on economic and social environments and their health, wellbeing and development.²⁶⁹
- The UK National Neonatal Research Database holds a standard set of detailed clinical information on all admissions to NHS neonatal units and is used by a wide range of researchers across the public sector and industry, the NHS and policy-makers.²⁷⁰
- Health Data Research UK's (HDRUK) ongoing review 'Unifying Health Data in the UK' seeks to map and assess the flows of health-related data across the UK.²⁷¹
- HDRUK is also establishing a Research Driver Programme looking to link localised social
 and environmental health-related data to existing, longitudinal administrative records from
 healthcare services, surveys and recruited cohorts.²⁷²
- The Office for National Statistics Health Index provides a systematic, independent view of health in England, enabling comparison of health over time and across geographies.²⁷³
- The Connected Bradford programme links routine data in an anonymised database across
 primary care, secondary care, community care and social care for over 700,000 individuals
 at Bradford Teaching Hospitals NHS Foundation Trust to improve patient pathways of care
 across the region and re-design models of care, research and evaluation.²⁷⁴
- The Secure Anonymised Information Linkage (SAIL) Databank in Wales holds de-identified datasets in linkable form and, following further safeguards, makes selected data available for analysis in anonymised form to approved researchers.²⁷⁵

Priority 5: Ensure diverse child, parent and carer perspectives are represented in the development and implementation of new policies and interventions to facilitate their uptake and improve the likelihood of their success





Listening to children, what they say, what they want, their needs [...] honouring every family, just talking and listening with them, that's what they need.

Public contributor

The United Nations Convention on the Rights of the Child articulates that every child has the right to enjoy quality healthcare and to be both physically and mentally fulfilled.²⁷⁸ It also states that children have rights to express their opinions and be heard.²⁷⁸ Gaining insights directly from young children is challenging for many reasons, including communication barriers and safeguarding requirements. However, young children's perspectives can be represented and should be if their rights are to be recognised and protected.²⁷⁹ As was raised in our engagement with public contributors, involving children, parents and carers will assist in the development of successful interventions and policies that meet their needs. This must be done with a clear purpose, and should be inclusive of all groups impacted. Those that we engaged also felt that empowering children to have a voice could support their role in future decision-making. We recommend that diverse voices and perspectives of children, through or in addition to their parents and carers, should be included in the development of policies and interventions to ensure they address their needs and that implementation is effective. This could enhance success by raising awareness and increasing uptake.



At what point do we then start listening to that voice a little bit more as we're teaching them to be strong, independent, and express themselves?

Public contributor

Challenges exist in the evaluation of healthcare interventions for young children as there are limitations with both the methods and data to measure the health-related quality of life in pre-school children. The National Institute for Health and Care Excellence (NICE) has recognised that data from parents or guardians collected as part of a clinical trial could help inform interventions aimed at young children. It identified several research priorities that would allow it to achieve this, including the psychometric properties of existing measures and the feasibility and validity of valuation studies. Progress in these areas could help to ensure that the aspects of health-related quality of life which matter to children and their families are captured in NICE evaluations.

Conclusion

The health of the UK population is deteriorating, driving a rise in economic inactivity that threatens to continue unless the health and wellbeing of new generations is prioritised.^{1,4} Addressing this requires an approach that focuses on improving health in the early years.

The scientific evidence from studies examining the development of health and disease shows that the early years provide a crucial window to improve child health, bringing short- and long-term benefits to individuals, population health and the economy, and avoiding the greater challenge and expense of intervening later in life.

Effective interventions exist and this document highlights examples from across cognitive development and physical health. There are other areas for intervention within and outside the medical context, including in sectors such as employment, crime and education, with potential synergies between policies that will benefit health.

We have identified five priorities that need to be urgently addressed, to secure benefits to the health and prosperity of the nation:

- 1. Implement effective interventions to improve child health and wellbeing and promote research to identify further approaches.
- 2. Establish a unifying vision across Government for the early years to overcome policy silos.
- 3. Address the decline in the child and family health workforce and fragmentation across sectors to deliver effective services for children.
- 4. Collect, improve access to and link a broader range of data to facilitate research into interventions and policies that improve child health and wellbeing and their effective implementation.
- 5. Ensure diverse child, parent and carer perspectives are represented in the development and implementation of new policies and interventions to facilitate their uptake and improve the likelihood of their success.

We call on the current and future UK Governments to improve the health of our children and transform the wellbeing of the future adult population by prioritising improvements in health and wellbeing and reducing inequalities in the first 5 years of life. This will build a healthier, more prosperous society for all.

References

- 1. Marmot M, et al. (2020). Health equity in England: the Marmot Review 10 years on. https://www.instituteofhealthequity.org/resources-reports/marmot-review-10-years-on/the-marmot-review-10-years-on-full-report.pdf
- 2. Limb M (2023). UK needs national mission to stop decline in health that mirrors climate action, says commission. BMJ 381, 986.
- 3. Office for National Statistics (2021). Health state life expectancies, UK, 2017–2019. https://www.ons.gov.uk/peoplepopulationandcommunity/healthandsocialcare/healthandlifeexpectancies/bulletins/healthstatelifeexpectanciesuk/2017to2019
- 4. The Health Foundation (2022). Is poor health driving a rise in economic inactivity? https://www.health.org.uk/news-and-comment/charts-and-infographics/is-poor-health-driving-a-rise-in-economic-inactivity
- 5. Nelson CA, et al. (2020). Adversity in childhood is linked to mental and physical health throughout life. BMJ 371, m3048.
- 6. Hanson M (2019). The inheritance of cardiovascular disease risk. Acta Paediatr. 108, 1747–56.
- 7. Berens AE, Jensen SKG & Nelson CA (2017). *Biological embedding of childhood adversity: from physiological mechanisms to clinical implications.* BMC Med. **15**, 135.
- 8. Burggren W (2021). Developmental physiology: grand challenges. Front. Physiol. 12, 706061.
- 9. Baird J, et al. (2017). Developmental origins of health and disease: a lifecourse approach to the prevention of non-communicable diseases. Healthcare (Basel) 5.
- 10. Royal College of Paediatrics and Child Health (2020). State of child health infant mortality. https://stateofchildhealth.rcpch.ac.uk/evidence/mortality/infant-mortality/
- 11. OECD (2023). Infant mortality rates (indicator). https://data.oecd.org/healthstat/infant-mortality-rates.htm
- 12. Royal College of Paediatrics and Child Health (2020). State of child health at a glance. https://stateofchildhealth.rcpch.ac.uk/evidence/at-a-glance/
- $13. \quad \text{Care Quality Commission (2022)}. \ \textit{Areas of specific concern}. \ \text{https://www.cqc.org.uk/publication/state-care-202122/concern} \text{cyp} \\ \text{cy$
- $14. \quad \text{UNICEF (2018). } \textit{Breastfeeding: a mother's gift, for every child.} \ \text{https://data.unicef.org/resources/breastfeeding-a-mothers-gift-for-every-child/linear-conditional properties of the properties$
- 15. NHS Digital (2022). Childhood vaccination coverage statistics England, 2021–22. https://digital.nhs.uk/data-and-information/publications/statistical/nhs-immunisation-statistics/2021-22
- 16. Public Health Wales Vaccine Preventable Disease Programme (2022). Vaccine uptake in children in Wales; COVER Annual Report 2022. https://phw.nhs.wales/topics/immunisation-and-vaccines/cover-national-childhood-immunisation-uptake-data/cover-archive-folder/annual-reports/vaccine-uptake-in-children-in-wales-cover-annual-report-2022/
- 17. Northern Ireland Audit Office (2023). Pre-school vaccinations in Northern Ireland. https://www.niauditoffice.gov.uk/files/niauditoffice/documents/2023-05/00268915_NIAO_Childhood%20Vaccinations%20Report_web.pdf
- 18. Public Health Scotland (2023). Childhood immunisation statistics Scotland. Quarter and year ending 31 December 2022. https://publichealthscotland.scot/media/18685/2023-03-28-childhood-immunisation-report.pdf
- 19. Public Health England (2015). Child oral health: applying All Our Health. <a href="https://www.gov.uk/government/publications/child-oral-health-applying-all-our-health-applying-all-our-health-applying
- 20. Taylor-Robinson D, et al. (2023). Written evidence submitted by Health Inequalities Policy Research Group, University of Liverpool (PHS0153). The case for a focus on upstream childhood socio-economic conditions, particularly child poverty, as part of the prevention inquiry. https://committees.parliament.uk/writtenevidence/117747/pdf/
- 21. Pickett K, et al. (2021). Child of the north: building a fairer future after COVID-19, the Northern Health Science Alliance and N8 Research Partnership. https://www.thenhsa.co.uk/app/uploads/2022/01/Child-of-the-North-Report-FINAL-1.pdf
- 22. Pearce A, et al. (2019). Pathways to inequalities in child health. Arch. Dis. Child. 104, 998–1003.
- 23. ari.org.uk (2023). ARI questions | ARI Database query=child. https://ari.org.uk/aris?query=child
- 24. UNICEF UK (2022). Early moments matter. Guaranteeing the best start in life for every baby and toddler in England. https://www.unicef.org.uk/ wp-content/uploads/2022/10/EarlyMomentsMatter_UNICEFUK_2022_PolicyReport.pdf
- 25. HM Treasury (2020). Magenta book. Central Government guidance on evaluation. https://assets.publishing.service.gov.uk/ media/5e96cab9d3bf7f412b2264b1/HMT_Magenta_Book.pdf
- 26. Taylor-Robinson D, et al. (2019). Assessing the impact of rising child poverty on the unprecedented rise in infant mortality in England, 2000–2017: time trend analysis. BMJ Open **9**, e029424.
- 27. Office for Health Improvement and Disparities (2022). Child development outcomes at 2 to 2 and a half years: annual data 2021 to 2022. https://www.gov.uk/government/statistics/child-development-outcomes-at-2-to-2-and-a-half-years-annual-data-2021-to-2022
- 28. Office for Health Improvement and Disparities (2023). Fingertips | Public health data. Child and maternal health. Indicator school readiness:

 percentage of children achieving a good level of development at the end of Reception. https://fingertips.phe.org.uk/profile/child-health-profiles/data#page/3/gid/1938133223/pat/6/par/E12000007/ati/402/are/E09000016/iid/90631/age/34/sex/4/cat/-1/ctp/-1/yrr/1/cid/4/tbm/1/page-options/car-do-0
- 29. NHS Digital (2022). National Child Measurement Programme, England, 2021/22 school year. https://digital.nhs.uk/data-and-information/ publications/statistical/national-child-measurement-programme/2021-22-school-year
- 30. Public Health England (2020). National Dental Epidemiology Programme for England: oral health survey of 5-year-olds 2019. A report on the variations in prevalence and severity of dental decay. https://assets.publishing.service.gov.uk/media/5e721fdc86650c72713d2520/NDEP_for_England_OH_Survey_5yr_2019_v1.0.pdf
- 31. Office for Health Improvement and Disparities (2023). Hospital tooth extractions in 0 to 19 year olds 2022. https://www.gov.uk/government/statistics/hospital-tooth-extractions-in-0-to-19-year-olds-2022/hospital-tooth-extractions-in-0-to-19-year-olds-2022
- 32. Khreis H, et al. Traffic-related air pollution and the local burden of childhood asthma in Bradford, UK. International Journal of Transportation Science and Technology 8, 116–28 (2018).
- 33. Evangelopoulos D, et al. (2022). Health impact assessment of current and past air pollution on asthma in London. https://www.london.gov.uk/sites/default/files/hia_asthma_air_pollution_in_london.pdf
- $34. \ \ Maternal\ Mental\ Health\ Alliance\ (2023).\ Perinatal\ mental\ health.\ \underline{https://maternalmentalhealthalliance.org/about/perinatal-mental-health/perinatal-health/perinatal-$
- 35. Rifkin-Graboi A, et al. (2013). Prenatal maternal depression associates with microstructure of right amygdala in neonates at birth. Biol. Psychiatry 74, 837–44.

- 36. Qiu A, et al. (2013). Maternal anxiety and infants' hippocampal development: timing matters. Transl. Psychiatry 3, e306.
- 37. Adjei NK, et al. (2021). Impact of poverty and family adversity on adolescent health: a multi-trajectory analysis using the UK Millennium Cohort Study. The Lancet Regional Health Europe 13, 100279.
- 38. Parent-Infant Partnership UK (n.d.). Rare Jewels specialised parent-infant relationship teams in the UK, https://parentinfantfoundation.org.uk/ our-work/campaigning/rare-jewels/ fullreport
- 39. Royal Foundation Centre for Early Childhood (2021). *Big change starts small*. https://assets.ctfassets.net/ qwnplnakca8g/2iLCWZESD2RLu24m443HUf/1c802df74c44ac6bc94d4338ff7ac53d/RFCEC_BCCS_Report_and_Appendices.pdf
- 40. García JL, et al. (2016). Research summary: the lifecycle benefits of an influential early childhood program the Heckman Equation. https:// heckmanequation.org/wp-content/uploads/2017/01/F_Heckman_CBAOnePager_120516.pdf
- 41. Cattan S (2021). The health effects of universal early childhood interventions: evidence from Sure Start. https://www.nuffieldfoundation.org/wpcontent/uploads/2021/08/The-health-effects-of-universal-childhood-interventions-evidence-from-Sure-Start.pdf
- 42. Department of Health and Social Care (2022). Health and Care Bill: water fluoridation. https://www.gov.uk/government/publications/health-and-care-bill-factsheets/health-and-care-bill-water-fluoridation
- 43. Office for Health Improvement and Disparities (2022). Water fluoridation: health monitoring report for England 2022. https://assets.publishing.service.gov.uk/government/uploads/system/uploads/attachment_data/file/1060471/water-fluoridation-health-monitoring-report-2022.pdf
- 44. Scottish Government (2022). Perinatal and infant mental health services: update. https://www.gov.scot/binaries/content/documents/govscot/publications/progress-report/2023/01/perinatal-infant-mental-health-services-update/documents/perinatal-infant-mental-health-services-update/perinatal-infant-mental-health-services-update/govscot/3Ad
- 45. Dajnak D, et al. (2022). Pathway to WHO: achieving clean air in the UK. Modelling air quality costs and benefits. https://www.imperial.ac.uk/media/imperial-college/medicine/sph/environmental-research-group/CAF-Technical-Report-Final.pdf
- 46. Oxford Vaccine Group (2022). Vaccine Knowledge Project | Measles. https://vaccineknowledge.ox.ac.uk/measles
- 47. Tommy's (2021). Potential health problems and disabilities in premature babies. https://www.tommys.org/pregnancy-information/premature-birth/ potential-health-problems-and-disabilities
- 48. Sandall J, et al. (2016). Midwife-led continuity models versus other models of care for childbearing women. Cochrane Database Syst. Rev. 4, CD004667.
- 49. UK Government (2022). Folic acid added to flour to prevent brain and spinal conditions in foetuses. https://www.gov.uk/government/news/folic-acid-added-to-flour-to-prevent-brain-and-spinal-conditions-in-foetuses
- 50. Office for National Statistics (2022). Health state life expectancies, UK: 2018–2020. https://www.ons.gov.uk/peoplepopulationandcommunity/healthandsocialcare/healthandlifeexpectancies/bulletins/healthstatelifeexpectanciesuk/2018to2020
- 51. Office for National Statistics (2022). Health state life expectancies by national deprivation deciles, England: 2018–2020. https://www.ons.gov.uk/peoplepopulationandcommunity/healthandsocialcare/healthinequalities/bulletins/healthstatelifeexpectanciesbyindexofmultipledeprivationimd/2018to2020
- 52. Gluckman PD, Buklijas T & Hanson MA (2016). The developmental origins of health and disease (DOHaD) concept: past, present and future. In Rosenfeld C, ed. (2016). The Epigenome and Developmental Origins of Health and Disease. Academic Press.
- 53. Wintour EM & Owens JA (2006). Early life origins of human health and disease. Springer, New York.
- 54. Hoffman DJ, Reynolds RM & Hardy DB (2017). Developmental origins of health and disease: current knowledge and potential mechanisms. Nutr. Rev. 75, 951–70
- 55. Gluckman PD, Hanson MA & Mitchell MD (2010). Developmental origins of health and disease: reducing the burden of chronic disease in the next generation. *Genome Med.* **2**, 14.
- 56. Draper ES, et al., on behalf of the MBRRACE-UK Collaboration (2023). MBRRACE-UK Perinatal Mortality Surveillance, UK perinatal deaths for births from January to December 2021: state of the nation report. https://timms.le.ac.uk/mbrrace-uk-perinatal-mortality/surveillance/files/MBRRACE-UK-perinatal-mortality%20surveillance-report-2021.pdf
- 57. Royal College of Paediatrics and Child Health (2022). Child health inequalities driven by child poverty in the UK position statement. https://www.rcpch.ac.uk/sites/default/files/generated-pdf/document/Child-health-inequalities-driven-by-child-poverty-in-the-UK---position-statement.pdf
- 58. Waters T & Wernham T (2023). Housing quality and affordability for lower-income households. https://ifs.org.uk/sites/default/files/2023-06/ Housing-quality-and-affordability-for-lower-income-households-IFS-Report-R300_0.pdf
- 59. Office for National Statistics (2020). Access to garden spaces: England. https://www.ons.gov.uk/economy/environmentalaccounts/methodologies/accesstogardenspacesengland
- 60. The Countryside Charity (2022). Local green space: a tool for people and nature's wellbeing. https://www.cpre.org.uk/wp-content/uploads/2022/01/Feb-2022_CPRE_Local-Green-Spaces-full-report-1.pdf
- 61. Mueller N, et al. (2018). Socioeconomic inequalities in urban and transport planning related exposures and mortality: a health impact assessment study for Bradford, UK. Environ. Int. **121**, 931–41.
- 62. Brunt H, et al. (2017). Air pollution, deprivation and health: understanding relationships to add value to local air quality management policy and practice in Wales, UK. J Public Health (Oxf) 39, 485–97.
- 63. Robinson T, et al. (2019). The impact of New Labour's English health inequalities strategy on geographical inequalities in infant mortality: a time-trend analysis. J. Epidemiol. Community Health 73, 564–8.
- 64. Barr B, Higgerson J & Whitehead M. (2017). Investigating the impact of the English health inequalities strategy: time trend analysis. BMJ 358, i3310.
- 65. Hirsch D (2023). Child Poverty Action Group The cost of child poverty in 2023. https://cpag.org.uk/sites/default/files/files/policypost/Cost_of_child_poverty_2023.pdf
- 66. Fitzpatrick S, et al. (2023). Destitution in the UK 2023. https://www.jrf.org.uk/report/destitution-uk-2023
- 67. National Child Mortality Database Programme (2021). Child mortality and social deprivation. https://www.ncmd.info/publications/child-mortality-social-deprivation/
- 68. Villadsen A, et al. (2023). Clustering of adverse health and educational outcomes in adolescence following early childhood disadvantage: population-based retrospective UK cohort study. Lancet Public Health 8, e286–e293.
- 69. Rod NH, et al. (2020). Trajectories of childhood adversity and mortality in early adulthood: a population-based cohort study. Lancet 396, 489–97.
- 70. Office for Health Improvement and Disparities (2023). Fingertips | Public Health Data. Public health profiles. School readiness: percentage of children achieving a good level of development and the end of Reception. https://fingertips.phe.org.uk/search/school%20readiness#page/4/gid/1/pat/159/par/K02000001/ati/15/are/E92000001/iiid/90631/age/34/sex/4/cat/-1/ctp/-1/yrr/1/cid/4/tbm/1

- 71. Hungerford D, et al. (2016). Effect of socioeconomic deprivation on uptake of measles, mumps and rubella vaccination in Liverpool, UK over 16 years: a longitudinal ecological study. Epidemiol. Infect. **144**, 1201–11.
- 72. Logika Noise Air Quality Consultants (2021). Air pollution and inequalities in London: 2019 update. https://www.london.gov.uk/sites/default/files/air_pollution_and_inequalities_in_london_2019_update_0.pdf
- 73. Born in Bradford (2023). Evidence briefing air quality: pollution and health. https://borninbradford.nhs.uk/wp-content/uploads/HG2929-BIHR-BiB-Evidence-Briefing-CAZ-Air-Quality-10.pdf
- 74. British Medical Association (2016). Cutting away at our children's futures: how austerity is affecting the health of children, young people and families. https://www.bma.org.uk/media/2060/cutting-away-at-our-childrens-futures-austerity-child-health-guuk-2016.pdf
- 75. Ofsted (2022). Education recovery in early years providers: spring 2022. https://www.gov.uk/government/publications/education-recovery-in-early-years-providers-spring-2022
- 76. Akachi Y, Goodman D & Parker D (2009). Global climate change and child health: a review of pathways, impacts and measures to improve the evidence base. https://www.unicef-irc.org/publications/pdf/idp_2009_03.pdf
- 77. Royal College of Paediatrics and Child Health (2023). Child health inequalities and climate change in the UK position statement. https://www.rcpch.ac.uk/sites/default/files/generated-pdf/document/Child-health-inequalities-and-climate-change-in-the-UK---position-statement.pdf
- 78. Thomas C, et al. (2023). Healthy people, prosperous lives: the first interim report of the IPPR Commission on Health and Prosperity. https://ippr-org.files.svdcdn.com/production/Downloads/1682577258_healthy-people-prosperous-lives-april-2023.pdf
- 79. Stephenson J, et al. (2019). Preconception health in England: a proposal for annual reporting with core metrics. Lancet 393, 2262–71.
- 80. Elliott J & Shepherd P (2006). Cohort profile: 1970 British Birth Cohort (BCS70). Int. J. Epidemiol. 35, 836–43.
- 81. Power C & Elliott J (2006). Cohort profile: 1958 British birth cohort (National Child Development Study). Int. J. Epidemiol. 35, 34–41.
- 82. Wadsworth ME & Kuh DJ (1997). Childhood influences on adult health: a review of recent work from the British 1946 national birth cohort study, the MRC National Survey of Health and Development. Paediatr. Perinat. Epidemiol. 11, 2–20.
- 83. Poulton R, Moffitt TE & Silva PA (2015). The Dunedin Multidisciplinary Health and Development Study: overview of the first 40 years, with an eye to the future. Soc. Psychiatry Psychiatr. Epidemiol. 50, 679–93.
- 84. Poston L, et al. (2022) Developmental origins of health and disease. Cambridge University Press.
- 85. Godfrey KM, et al. (2007). Epigenetic mechanisms and the mismatch concept of the developmental origins of health and disease. Pediatr. Res. **61**, 5R–10R.
- 86. Stephenson J, et al. (2021). A wake-up call for preconception health: a clinical review. Br. J. Gen. Pract. 71, 233-6.
- 87. Fleming TP, et al. (2018). Origins of lifetime health around the time of conception: causes and consequences. Lancet 391, 1842–52.
- 88. Academy of Medical Sciences (2023). *Understanding pregnancy: baby steps to developing drugs for pregnancy-specific conditions*. https://creativecommons.org/ https://creativecommons.org/ <a href="https://creativecommo
- 89. Deoni SCL, et al. (2012). Investigating white matter development in infancy and early childhood using myelin water faction and relaxation time mapping. Neuroimage 63, 1038–53.
- 90. Knickmeyer RC, et al. (2008). A structural MRI study of human brain development from birth to 2 years. J. Neurosci. 28, 12176–82.
- 91. Herring MJ, et al. (2014). Growth of alveoli during postnatal development in humans based on stereological estimation. Am. J. Physiol. Lung Cell. Mol. Physiol. **307**, L338–44.
- 92. Findings, K (n.d.). OECD Family Database. Public spending by age of children. https://www.oecd.org/els/family/PF1_6_Public_spending_by_age_of_children.pdf
- 93. Varshney N, Temple JA & Reynolds AJ (2022). Early education and adult health: age 37 impacts and economic benefits of the Child-Parent Center Preschool Program. J. Benefit Cost Anal. 13. 57–90.
- 94. The National Evaluation of Sure Start Team (2005). Early impacts of Sure Start Local programmes on children and families. Report of the cross-sectional study of 9-and 36-month old children and their families. https://www.researchgate.net/publication/259073588_Early_Impacts_of_Sure_Start_Local_Programmes_on_Children_and_Families
- 95. The National Evaluation of Sure Start Team (2008). The impact of Sure Start Local programmes on three year olds and their families. https://
 https://
 nture. https://
 https://
 nture
 https://
 https://">https://
 https://">https://
 https://">https://">https://">https://">https://">https://">https://">https://">https://">https://">https://">https://">https://">https://">https://
- 96. The National Evaluation of Sure Start Team (2010). The impact of Sure Start Local programmes on five year olds and their families. https://assets.publishing.service.gov.uk/media/5a7ae2d8e5274a319e77b6ac/DFE-RR067.pdf
- 97. Sibieta L, Farquharson C & Britton J (2019). 2019 annual report on education spending in England. https://ifs.org.uk/sites/default/files/output_url_files/R162-Education-spending-in-England-2019.pdf
- 98. Royal College of Paediatrics and Child Health and the Faculty of Public Health, supported by Academy of Medical Royal Colleges (2023). Securing our healthy future. Prevention is better than cure. https://www.aomrc.org.uk/wp-content/uploads/2023/09/Securing_our_healthy_future_0923.
 pdf
- 99. Children's Alliance (2023). A preconception care strategy. https://childrensalliance.org.uk/wp-content/uploads/2023/05/2-Preconception-care-strategy-report-University-of-Southampton.pdf
- 100. Department of Health and Social Care (2021). The best start for life, a vision for the 1,001 critical days. https://assets.publishing.service.gov.uk/government/uploads/system/uploads/attachment_data/file/973112/The_best_start_for_life_a_vision_for_the_1_001_critical_days.pdf
- 101. Children's Commissioner for England (2020). Best beginnings in the early years a proposal for a new early years guarantee to give all children in England the best start in life. https://assets.childrenscommissioner.gov.uk/wpuploads/2020/07/cco-best-beginnings-in-the-early-years.pdf
- 102. WHO (2018). Nurturing care for early childhood development: a framework for helping children survive and thrive to transform health and human potential. https://apps.who.int/iris/bitstream/handle/10665/272603/9789241514064-eng.pdf
- 103. Hogg S & Moody J (2023). Understanding and supporting mental health in infancy and early childhood a toolkit to support local action in the UK. https://www.unicef.org.uk/wp-content/uploads/2023/04/UnderstandingAndSupportingMentalHealthInInfancyAndEarlyChildhood_ToolkitPDF Final-1.pdf
- 104. Parent-Infant Foundation. First 1001 Days Movement evidence briefs. https://parentinfantfoundation.org.uk/1001-days/resources/evidence-briefs/
- 105. Royal College of Psychiatrists (2023). Infant and early childhood mental health: the case for action. https://www.rcpsych.ac.uk/docs/default-source/improving-care/better-mh-policy/college-reports/College-report-CR238---Infant-and-early-childhood-mental-health.pdf
- 106. The Association of Directors of Public Health (2023). Policy position: best start in life the first 1,001 days. https://www.adph.org.uk/wp-content/uploads/2023/09/Best-Start-in-Life-Policy-Position-Statement-2023-1.pdf

- 107. WHO (2020). Reducing inequities in health across the life-course. Early years, childhood and adolescence. eprints.gla.ac.uk/223447/1/223447.pdf
- 108. Poupakis S, Mason G & Conti G (2019). Developmental origins of health inequality. https://ifs.org.uk/sites/default/files/output_url_files/WP201917.
- 109. The British Academy (2018). The Childhood Policy Programme. https://www.thebritishacademy.ac.uk/programmes/childhood-policy-programme/
- 110. York Health Economics Consortium (2024). Targeted review of the economic impact of interventions that aim to improve child mental and physical health. https://acmedsci.ac.uk/child-health-yhec-literature-review
- 111. NHS England (2022). Core20PLUS5 an approach to reducing health inequalities for children and young people. https://www.england.nhs.uk/about/equality-hub/national-healthcare-inequalities-improvement-programme/core20plus5/core20plus5-cyp/
- 112. The Lancet (2017). Syndemics: health in context. Lancet 389, 881.
- 113. Academy of Medical Sciences (2017). Enhancing the use of scientific evidence to judge the potential benefits and harms of medicines. https://acmedsci.ac.uk/file-download/44970096
- 114. Rice F, et al. (2018). Identifying the contribution of prenatal risk factors to offspring development and psychopathology: what designs to use and a critique of literature on maternal smoking and stress in pregnancy. Dev. Psychopathol. **30**, 1107–28.
- 115. Center on the Developing Child (2007). The science of early childhood development (InBrief). https://developingchild.harvard.edu/resources/inbrief-science-of-ecd/
- 116. Center on the Developing Child (2007). Key concepts brain architecture. https://developingchild.harvard.edu/science/key-concepts/brain-architecture/
- 117. Del Giudice M, Ellis BJ & Shirtcliff EA (2011). The adaptive calibration model of stress responsivity. Neurosci. Biobehav. Rev. 35, 1562–92.
- 118. Britto PR, et al. (2017). Nurturing care: promoting early childhood development. Lancet 389, 91–102.
- 119. Centre for Holistic Initiatives for Learning & Development (2021). Maternal mental health and well-being during pregnancy linked to brain development and function in children. https://thechild.sg/wp-content/uploads/sites/25/2021/07/EI_001_CHILD_Importance-of-Maternal-Mood_For-Circulation-digital.pdf
- 120. Berman IS, et al. (2022). Measuring early life adversity: a dimensional approach. Dev. Psychopathol. 34, 499-511.
- 121. McLaughlin KA, Weissman D & Bitrán D (2019). Childhood adversity and neural development: a systematic review. Annu. Rev. Dev. Psychol. 1, 277–312.
- 122. Kessler RC, et al. (2010). Childhood adversities and adult psychopathology in the WHO World Mental Health Surveys. Br. J. Psychiatry 197, 378–85.
- 123. Lange S, et al. (2017). Global prevalence of fetal alcohol spectrum disorder among children and youth: a systematic review and meta-analysis. JAMA Pediatr. 171, 948–56.
- 124. Department of Health and Social Care (2021). Fetal alcohol spectrum disorder: health needs assessment. https://www.gov.uk/government/publications/fetal-alcohol-spectrum-disorder-health-needs-assessment
- 125. Chung DD, et al. (2021). Toxic and teratogenic effects of prenatal alcohol exposure on fetal development, adolescence, and adulthood. Int. J. Mol. Sci. 22.
- 126. Popova S, et al. (2015). Cost attributable to Fetal Alcohol Spectrum Disorder in the Canadian correctional system. Int. J. Law Psychiatry 41, 76–81.
- 127. Streissguth A. et al. (1996). Understanding the occurrence of secondary disabilities in clients with Fetal Alcohol Syndrome (FAS) and Fetal Alcohol Effects (FAE). http://lib.adai.uw.edu/pubs/bk2698.pdf
- 128. Hair NL, et al. (2015). Association of child poverty, brain development, and academic achievement. JAMA Pediatr. 169, 822–9.
- 129. Law EC, et al. (2021). Income disparity in school readiness and the mediating role of perinatal maternal mental health: a longitudinal birth cohort study. Epidemiol. Psychiatr. Sci. 30, e6.
- 130. Kivimäki M, et al. (2020). Association between socioeconomic status and the development of mental and physical health conditions in adulthood: a multi-cohort study. Lancet Public Health **5**, e140–e149.
- 131. Stein A, et al. (2008). The influence of maternal depression, caregiving, and socioeconomic status in the post-natal year on children's language development. Child Care Health Dev. 34, 603–12.
- 132. Ramchandani PG, et al. (2008). Depression in men in the postnatal period and later child psychopathology: a population cohort study. J. Am. Acad. Child Adolesc. Psychiatry 47, 390–98.
- 133. Cuijpers P, et al. (2015). The effects of psychological treatment of maternal depression on children and parental functioning: a meta-analysis. Eur. Child Adolesc. Psychiatry 24, 237–45.
- 134. Royal College of Psychiatrists (2022). Summary of evidence on public mental health interventions. https://www.rcpsych.ac.uk/docs/default-source/improving-care/pmhic/summary-of-evidence-on-pmh-interventions-june-2022.pdf?sfvrsn=571f2858_4
- 135. Kok R, et al. (2015). Normal variation in early parental sensitivity predicts child structural brain development. J. Am. Acad. Child Adolesc. Psychiatry **54.** 824–31.e1.
- 136. Barlow J, et al. (2016). Review: Attachment and attachment-related outcomes in preschool children a review of recent evidence. Child Adolesc. Ment. Health 21, 11–20.
- 137. Morrell CJ, et al. (2009). Clinical effectiveness of health visitor training in psychologically informed approaches for depression in postnatal women: pragmatic cluster randomised trial in primary care. BMJ **338**, a3045.
- 138. Brugha TS, et al. (2011). Universal prevention of depression in women postnatally: cluster randomized trial evidence in primary care. Psychol. Med.
- 139. Henderson C, et al. (2019). Cost-effectiveness of PoNDER health visitor training for mothers at lower risk of depression: findings on prevention of postnatal depression from a cluster-randomised controlled trial. Psychol. Med. 49, 1324–34.
- 140. Blair C & Raver CC (2014). Closing the achievement gap through modification of neurocognitive and neuroendocrine function: results from a cluster randomized controlled trial of an innovative approach to the education of children in kindergarten. PLoS ONE 9, e112393.
- 141. Dawson-McClure S, et al. (2015). A population-level approach to promoting healthy child development and school success in low-income, urban neighborhoods: impact on parenting and child conduct problems. Prev. Sci. 16, 279–90.
- 142. Brotman LM, et al. (2012). Early childhood family intervention and long-term obesity prevention among high-risk minority youth. Pediatrics 129, e621–8.
- 143. Brotman LM, et al. (2016). Effects of ParentCorps in Prekindergarten on child mental health and academic performance: follow-up of a randomized clinical trial through 8 years of age. JAMA Pediatr. 170, 1149–55.
- 144. Brotman LM, et al. (2013). Cluster (school) RCT of ParentCorps: impact on kindergarten academic achievement. Pediatrics 131, e1521–9.
- 145. Brotman LM, et al. (2011). Promoting effective parenting practices and preventing child behavior problems in school among ethnically diverse families from underserved, urban communities. Child Dev. 82, 258–76.

- 146. Hajizadeh N, et al. (2017). Potential return on investment of a family-centered early childhood intervention: a cost-effectiveness analysis. BMC Public Health 17, 796.
- 147. Papers TH, et al. (2009). IZA Discussion Papers, No. 4561 No child left behind: universal child care and children's long-run outcomes. https://www.econstor.eu/bitstream/10419/36326/1/616201729.pdf
- 148. Bustamante AS, et al. (2022). Adult outcomes of sustained high-quality early child care and education: do they vary by family income? Child Dev. 93, 502–23.
- 149. van Huizen T & Plantenga J (2018). Do children benefit from universal early childhood education and care? A meta-analysis of evidence from natural experiments. Econ. Educ. Rev. 66, 206–22.
- 150. Blanden J, Del Bono E & Hansen K. (2019). Childcare quality and children's educational outcomes: a discontinuity approach. https://www.surrey.cu.k/sites/default/files/2019-04/childcare-quality-discont.pdf
- 151. House of Commons Education Committee (2013). Support for childcare and the early years Fifth Report of Session 2022–23. Report, together with formal minutes relating to the report. https://committees.parliament.uk/publications/41066/documents/200023/default/
- 152. OECD (2023). Net childcare costs. https://data.oecd.org/benwage/net-childcare-costs.htm
- 153. Stephens T (2023). Investing in universal early years education pays for itself. https://neweconomics.org/2023/07/investing-in-universal-early-years-education-pays-for-itself
- 154. Pereyra-Elías R, Quigley MA & Carson C (2022). To what extent does confounding explain the association between breastfeeding duration and cognitive development up to age 14? Findings from the UK Millennium Cohort Study. PLoS ONE 17, e0267326.
- 155. UNICEF UK (n.d.). The Baby Friendly Initiative: brain and cognitive development research on infant health. https://www.unicef.org.uk/babyfriendly/news-and-research/baby-friendly-research/infant-health-research/infant-health-research-brain-and-cognitive-development/
- 156. NCD Risk Factor Collaboration (NCD-RisC) (2020). Height and body-mass index trajectories of school-aged children and adolescents from 1985 to 2019 in 200 countries and territories: a pooled analysis of 2181 population-based studies with 65 million participants. Lancet 396, 1511–24.
- 157. Chief Medical Officer (2019). Time to solve childhood obesity: an independent report by the Chief Medical Officer, 2019 Professor Dame Sally Davies. https://assets.publishing.service.gov.uk/media/5d9ddd6be5274a596f829bbd/cmo-special-report-childhood-obesity-october-2019.pdf
- 158. Simmonds M, et al. (2016). Predicting adult obesity from childhood obesity: a systematic review and meta-analysis. Obes. Rev. 17, 95–107.
- 159. WHO (2021). Fact sheets: obesity and overweight. https://www.who.int/news-room/fact-sheets/detail/obesity-and-overweight
- 160. Reyes-Angel J, et al. (2022). Obesity-related asthma in children and adolescents. Lancet Child Adolesc. Health 6, 713–24.
- 161. Mayor S (2017). Socioeconomic disadvantage is linked to obesity across generations, UK study finds. BMJ 356, j163.
- 162. Fairley L, et al. (2015). The relationship between early life modifiable risk factors for childhood obesity, ethnicity and body mass index at age 3 years: findings from the Born in Bradford birth cohort study. BMC Obes. 2, 9.
- 163. Gaillard R, et al. (2014). Childhood cardiometabolic outcomes of maternal obesity during pregnancy: the Generation R Study. Hypertension 63, 683–91.
- 164. Holmes, J. (2021). Tackling obesity the role of the NHS in a whole-system approach. https://www.kingsfund.org.uk/sites/default/files/2021-07/ Tackling%20obesity.pdf
- 165. Hills AP, Andersen LB & Byrne NM (2011). Physical activity and obesity in children. Br. J. Sports Med. 45, 866–70.
- 166. Hills AP, King NA & Armstrong TP (2007). The contribution of physical activity and sedentary behaviours to the growth and development of children and adolescents. Sports Medicine **37**, 533–45.
- 167. Hills AP, Okely AD & Baur LA (2010). Addressing childhood obesity through increased physical activity. Nat. Rev. Endocrinol. 6, 543–49.
- 168. de Silva-Sanigorski AM, et al. (2010). Reducing obesity in early childhood: results from Romp & Chomp, an Australian community-wide intervention program. Am. J. Clin. Nutr. 91, 831–40.
- 169. Tran HNQ, et al. (2022). Cost-effectiveness of scaling up a whole-of-community intervention: the Romp & Chomp early childhood obesity prevention intervention. Pediatr. Obes. 17, e12915.
- 170. Brown V, et al. (2019). The potential for long-term cost-effectiveness of obesity prevention interventions in the early years of life. Pediatr. Obes. **14**, e12517.
- 171. Campbell F, et al. (2014). Early childhood investments substantially boost adult health. Science 343, 1478–85.
- 172. Garcia JL, et al. (2020). Quantifying the life-cycle benefits of an influential early-childhood program. J. Polit. Econ. 128, 2502–41.
- 173. Okubo H, et al. (2015). Diet quality across early childhood and adiposity at 6 years: the Southampton Women's Survey. Int J Obes (Lond) 39, 1456–62.
- 174. Yang TC, et al. (2018). Association of food security status with overweight and dietary intake: exploration of White British and Pakistani-origin families in the Born in Bradford cohort. Nutr. J. 17. 48.
- 175. Barrett M, et al. (2017). Greater access to healthy food outlets in the home and school environment is associated with better dietary quality in young children. Public Health Nutr. 20, 3316–25.
- 176. PHE (2018). England's poorest areas are fast food hotspots. https://www.gov.uk/government/news/englands-poorest-areas-are-fast-food-hotspots
- 177. Morgan K, et al. (2021). Sugar-sweetened beverage consumption from 1998–2017: findings from the health behaviour in school-aged children/school health research network in Wales. PLoS ONE **16**, e0248847.
- 178. Ntouva A, Tsakos G & Watt RG (2013). Sugars consumption in a low-income sample of British young people and adults. Br. Dent. J. 215, E2.
- 179. Malik VS, et al. (2013). Sugar-sweetened beverages and weight gain in children and adults: a systematic review and meta-analysis. Am. J. Clin. Nutr. 98, 1084–1102.
- 180. Department of Health and Social Care (2023). Government plans to tackle obesity in England. https://healthmedia.blog.gov.uk/2023/06/07/government-plans-to-tackle-obesity-in-england/
- 181. Rogers N, et al. (2023). Associations between trajectories of obesity prevalence in English primary school children and the UK soft drinks industry levy: an interrupted time series analysis of surveillance data. PLoS Med. 20, e1004160.
- 182. Dalrymple KV, et al. (2022). Longitudinal dietary trajectories from preconception to mid-childhood in women and children in the Southampton Women's Survey and their relation to offspring adiposity: a group-based trajectory modelling approach. Int J Obes (Lond) **46**, 758–66.
- 183. Robinson SM, et al. (2018). Preconception maternal iodine status is positively associated with IQ but not with measures of executive function in childhood. J. Nutr. **148**, 959–66.
- 184. Levie D, et al. (2019). Association of maternal iodine status with child IQ: a meta-analysis of individual participant data. J. Clin. Endocrinol. Metab. 104 5957–67

- 185. Lyons-Reid J, et al. (2023). The effect of a preconception and antenatal nutritional supplement on children's BMI and weight gain over the first 2 years of life: findings from the NiPPeR randomised controlled trial. Lancet Glob. Health 11 Suppl 1, S11–S12.
- 186. El-Heis S, et al. (2022). Maternal antenatal vitamin D supplementation and offspring risk of atopic eczema in the first 4 years of life: evidence from a randomized controlled trial. Br. J. Dermatol. 187, 659–66.
- 187. Hieronimus B & Ensenauer R (2021). Influence of maternal and paternal pre-conception overweight/obesity on offspring outcomes and strategies for prevention. Eur. J. Clin. Nutr. 75, 1735–44.
- 188. Sher J (2022). Key points about folic acid fortification and prevention of Neural Tube Defects (NTDs). https://www.qnis.org.uk/wp-content/uploads/2022/06/Key-points-about-folic-acid-fortification-April-2022.pdf
- 189. Wald NJ (2022). Folic acid and neural tube defects: discovery, debate and the need for policy change. J. Med. Screen. 29, 138–46.
- 190. Fothergill D (n.d.). Healthy Start needs a fresh start. https://www.local.gov.uk/topics/social-care-health-and-integration/healthy-start-needs-fresh-start
- 191. McFadden A, et al. (2015). Healthy Start vitamins a missed opportunity: findings of a multimethod study. BMJ Open 5, e006917.
- 192. Griffith R, von Hinke S & Smith S (2018). Getting a healthy start: the effectiveness of targeted benefits for improving dietary choices. J. Health Econ. **58**, 176–87.
- 193. Parnham J, et al. (2021). Is the healthy start scheme associated with increased food expenditure in low-income families with young children in the United Kingdom? BMC Public Health 21. 2220.
- 194. Thomas M, et al. (2023). Supermarket top-up of Healthy Start vouchers increases fruit and vegetable purchases in low-income households. Nutr. Bull. doi:10.1111/nbu.12627
- 195. Kollmann, TR, et al. (2017). Protecting the newborn and young infant from infectious diseases: lessons from immune ontogeny. *Immunity* 46, 350–63.
- 196. UKHSA (2023). *UK measles and rubella elimination indicators and status*. https://www.gov.uk/government/publications/measles-and-rubella-elimination elimination-uk/uk-measles-and-rubella-elimination
- 197. UKHSA (2023). Risk assessment for measles resurgence in the UK. https://assets.publishing.service.gov.uk/government/uploads/system/uploads/attachment_data/file/1170146/risk-assessment-for-measles-resurgence-in-the-UK-2023.pdf
- 198. NHS England (2023). Confirmation of national vaccination and immunisation catch-up campaign for 2023/24. https://www.england.nhs.uk/long-read/confirmation-of-national-vaccination-and-immunisation-catch-up-campaign-for-2023-24/
- 199. Royal Society for Public Health (2019). Moving the needle: promoting vaccination uptake across the life course. https://www.rsph.org.uk/static/uploaded/3b82db00-a7ef-494c-85451e78ce18a779.pdf
- 200. Crocker-Buque T, Edelstein M & Mounier-Jack S (2017). Interventions to reduce inequalities in vaccine uptake in children and adolescents aged <19 years: a systematic review. J. Epidemiol. Community Health **71**, 87–97.
- 201. Kassianos G & Ramsay M (2019). *Increasing vaccine uptake: strategies for addressing barriers in primary care*. https://ukhsa.blog.gov.uk/2019/05/16/increasing-vaccine-uptake-strategies-for-addressing-barriers-in-primary-care/
- 202. Gonçalves BP, et al. (2022). Group B streptococcus infection during pregnancy and infancy: estimates of regional and global burden. Lancet Glob. Health 10, e807–e819.
- 203. Giorgakoudi K, et al. (2018). Cost-effectiveness analysis of maternal immunisation against group B Streptococcus (GBS) disease: a modelling study. Vaccine **36**, 7033–42.
- 204. Camacho-Morales A, et al. (2021). Breastfeeding contributes to physiological immune programming in the newborn. Front. Pediatr. 9, 744104.
- 205. Renfrew M, et al. (2012). Preventing disease and saving resources: the potential contribution of increasing breastfeeding rates in the UK. https://www.unicef.org.uk/wp-content/uploads/sites/2/2012/11/Preventing_disease_saving_resources.pdf
- 206. Victora CG, et al. (2016). Breastfeeding in the 21st century: epidemiology, mechanisms, and lifelong effect. Lancet 387, 475–90.
- 207. Office for Health Improvement and Disparities (2023). Breastfeeding at 6 to 8 weeks after birth: quarterly data for 2022 to 2023. https://www.gov.uk/government/statistics/breastfeeding-at-6-to-8-weeks-after-birth-quarterly-data-for-2022-to-2023
- 208. Pérez-Escamilla R, et al. (2023). Breastfeeding: crucially important, but increasingly challenged in a market-driven world. Lancet 401, 472–85.
- 209. Skafida V (2012). Juggling work and motherhood: the impact of employment and maternity leave on breastfeeding duration: a survival analysis on Growing Up in Scotland data. Matern. Child Health J. 16, 519–27.
- 210. Relton C, et al. (2018). Effect of financial incentives on breastfeeding: a cluster randomized clinical trial. JAMA Pediatr. 172, e174523.
- 211. Walters DD, Phan LTH & Mathisen R (2019). The cost of not breastfeeding: global results from a new tool. Health Policy Plan. 34, 407–17.
- 212. Pokhrel S, et al. (2015). Potential economic impacts from improving breastfeeding rates in the UK. Arch. Dis. Child. 100, 334–40.
- 213. Stocks J, Hislop A & Sonnappa S (2013). Early lung development: lifelong effect on respiratory health and disease. Lancet Respir. Med. 1, 728–42.
- 214. Allinson J. P, et al. (2023). Early childhood lower respiratory tract infection and premature adult death from respiratory disease in Great Britain: a national birth cohort study. Lancet **401**, 1183–93.
- 215. Coverstone AM & Ferko TW (2020). Early diagnosis and intervention in cystic fibrosis: imagining the unimaginable. Front. Pediatr. 8, 608821.
- 216. Lopez A, et al. (2023). Elexacaftor/tezacaftor/ivacaftor projected survival and long-term health outcomes in people with cystic fibrosis homozygous for F508del. J. Cyst. Fibros. 22, 607–14.
- 217. Kirwan L, et al. (2019). Longitudinal trends in real-world outcomes after initiation of ivacaftor. A cohort study from the Cystic Fibrosis Registry of Ireland. Ann. Am. Thorac. Soc. 16, 209–16.
- 218. Royal College of Physicians (2010). Passive smoking is a major health hazard to children, says the RCP. https://www.rcplondon.ac.uk/news/passive-smoking-major-health-hazard-children-says-rcp
- 219. Leonardi-Bee J, Jere ML & Britton J (2011). Exposure to parental and sibling smoking and the risk of smoking uptake in childhood and adolescence: a systematic review and meta-analysis. Thorax 66, 847–55.
- 220. PHE (2021). Experimental analysis of smoking data from the Maternity Services Data Set (MSDS) April 2018 to March 2019. https://assets.publishing.service.gov.uk/media/614c3ee2e90e077a2ba1f350/Analysis_characteristics_of_women_who_stop_smoking_in_pregnancy.pdf
- 221. McMeekin N, et al. (2023). Financial incentives for quitting smoking in pregnancy: are they cost-effective? Addiction 118, 1445–56.
- 222. Jones M, et al. (2019). A dynamic, modifiable model for estimating cost-effectiveness of smoking cessation interventions in pregnancy: application to an RCT of self-help delivered by text message. Addiction 114, 353–65.
- 223. Department of Health and Social Care (2023). Stopping the start: our new plan to create a smokefree generation. https://www.gov.uk/government/publications/stopping-the-start-our-new-plan-to-create-a-smokefree-generation/stopping-the-start-our-new-plan-to-create-a-smokefree-generation

- 224. Department of Health and Social Care (2023). Creating a smokefree generation and tackling youth vaping: your views. https://www.gov.uk/ government/consultations/creating-a-smokefree-generation-and-tackling-youth-vaping/creating-a-smokefree-generation-and-tackling-youth-vaping-your-views
- 225. Svanes C, et al. (2010). Early life origins of chronic obstructive pulmonary disease. Thorax 65, 14-20.
- 226. Pedersen M, et al. (2013). Ambient air pollution and low birthweight: a European cohort study (ESCAPE). Lancet Respir. Med. 1, 695–704.
- 227. Warembourg C, et al. (2021). Urban environment during early-life and blood pressure in young children. Environ. Int. 146, 106174.
- 228. Vrijheid M, et al. (2020). Early-life environmental exposures and childhood obesity: an exposome-wide approach. Environ. Health Perspect. 128, 67009.
- 229. Binter AC, et al. (2022). Urban environment and cognitive and motor function in children from four European birth cohorts. Environ. Int. 158, 106933.
- 230. Clemente DBP, et al. (2019). Prenatal and childhood traffic-related air pollution exposure and telomere length in European children: The HELIX Project. Environ. Health Perspect. 127, 87001.
- 231. Evangelopoulos D, et al. (2022). Health impact assessment of current and past air pollution on asthma in London. https://www.imperial.ac.uk/media/imperial-college/medicine/sph/environmental-research-group/HIA-Asthma-Air-Pollution-in-London-with-new-cover[34].pdf
- 232. Smith RB, et al. (2017). Impact of London's road traffic air and noise pollution on birth weight: retrospective population based cohort study. BMJ **359**, i5299.
- 233. Fichera E, Beshir H & Serna Castaño A (2023). Low Emission Zones improve air quality, physical health and mental well-being. Evaluating the impact of the Low Emission Zone (LEZ) and Ultra-Low Emission Zone (ULEZ) schemes in England. https://www.bath.ac.uk/publications/low-emission-zones-improve-air-quality-physical-health-and-mental-well-being/attachments/Low_Emission_Zones_improve_air_quality_physical_health_and_mental_well-being.pdf
- 234. Anopa Y, Macpherson L & McIntosh E (2020). Systematic review of economic evaluations of primary caries prevention in 2- to 5-year-old preschool children. Value Health 23, 1109–18.
- 235. Li Y & Wang W (2002). Predicting caries in permanent teeth from caries in primary teeth: an eight-year cohort study. J. Dent. Res. 81, 561–6.
- 236. Health and Social Care Information Centre (2013). Children's Dental Health Survey 2013 Report 1: attitudes, behaviours and children's dental health England, Wales and Northern Ireland, 2013. https://files.digital.nhs.uk/publicationimport/pub17xxx/pub17137/cdhs2013-report1-attitudes-and-behaviours.pdf
- 237. PHE (2013). Local authorities improving oral health: commissioning better oral health for children and young people: an evidence-informed toolkit for local authorities. https://assets.publishing.service.gov.uk/government/uploads/system/uploads/attachment_data/file/321503/CBOHMaindocumentJUNE2014.pdf
- 238. PHE (2016). Improving oral health: A toolkit to support commissioning of supervised toothbrushing programmes in early years and school settings.

 https://assets.publishing.service.gov.uk/government/uploads/system/uploads/attachment_data/file/574835/PHE_supervised_toothbrushing_toolkit.pdf
- 239. Macpherson LMD, et al. (2010). Childsmile: the national child oral health improvement programme in Scotland. Part 1: Establishment and development. Br. Dent. J. 209, 73–8.
- 240. Kidd JB, et al. (2020). Evaluation of a national complex oral health improvement programme: a population data linkage cohort study in Scotland. BMJ Open 10, e038116.
- 241. Anopa Y, et al. (2015). Improving child oral health: cost analysis of a national nursery toothbrushing programme. PLoS ONE 10, e0136211.
- 242. Tham R, et al. (2015). Breastfeeding and the risk of dental caries: a systematic review and meta-analysis. Acta Paediatr. 104, 62–84.
- 243. Aly AAM, Erfan D & Abou El Fadl RK (2020). Comparative evaluation of the effects of human breast milk and plain and probiotic-containing infant formulas on enamel mineral content in primary teeth: an in vitro study. Eur. Arch. Paediatr. Dent. 21, 75–84.
- 244. Chaffee BW et al. (2015). Feeding practices in infancy associated with caries incidence in early childhood. Community Dent. Oral Epidemiol. 43, 338–48.
- 245. Abanto J, et al. (2023). Prolonged breastfeeding, sugar consumption and dental caries at 2 years of age: a birth cohort study. Community Dent. Oral Epidemiol. **51**, 575–82.
- 246. NIHR (2023). PRP (38-01-09). Developing the economic case for early intervention research specification. https://www.nihr.ac.uk/documents/prp-38-01-09-developing-the-economic-case-for-early-intervention-research-specification/34398
- 247. UK Clinical Research Collaboration (2020). *UK Health Research Analysis 2018*. https://hrcsonline.net/wp-content/uploads/2020/01/UK-Health-Research-Analysis-2018-for-web-v1-28Jan2020.pdf
- 248. National Health and Medical Research Council (2023). Research funding statistics and data. https://www.nhmrc.gov.au/funding/data-research/ research-funding-statistics-and-data
- 249. Medical Schools Council (2023). Clinical academic survey. https://www.medschools.ac.uk/clinical-academic-survey
- 250. Academy of Medical Sciences (2023). Future-proofing UK health research: a people-centred, coordinated approach. https://acmedsci.ac.uk/file-download/23875189
- 251. Academy of Medical Sciences (2023). *Improving the health of the public through research: an update statement.* https://acmedsci.ac.uk/filedownload/47202231
- 252. Bate A & Foster D (2017). House of Commons Library Briefing Paper Sure Start (England). https://researchbriefings.files.parliament.uk/documents/
- 253. Department of Health and Social Care & Department for Education (2023). Family Hubs and Start for Life programme. https://www.gov.uk/government/collections/family-hubs-and-start-for-life-programme
- 254. Department for Work and Pensions (2023). £122 million employment boost for people receiving mental health support. https://www.gov.uk/gov.uk/govenhent/news/122-million-employment-boost-for-people-receiving-mental-health-support
- 255. Hogarth T, et al. (2013). Evaluation of employment advisers in the Improving Access to Psychological Therapies programme. https://assets.publishing.service.gov.uk/media/5a7c4e20ed915d3d0e87b7a8/rrep826.pdf
- 256. Future Generations Commissioner for Wales (2015). Well-being of Future Generations (Wales) Act 2015. https://www.futuregenerations.wales/about-us/future-generations-act/
- 257. Scottish Government (2023). Minister for Children, Young People and Keeping the Promise. https://www.gov.scot/about/who-runs-government/cabinet-and-ministers/minister-for-children-young-people--keeping-the-promise/
- 258. Centre for Public Impact (2016). Chile Crece Contigo (CCC): supporting early years development. https://www.centreforpublicimpact.org/case-study/chile-crece-contigo

- 259. Abu Dhabi Early Childhood Authority (2023). The official website of Abu Dhabi Early Childhood Authority. https://eca.gov.ae/the-official-website-of-abu-dhabi-early-childhood-authority/
- 260. Ministry of Health Singapore (2021). Striving for better health for all. https://www.moh.gov.sg/docs/librariesprovider5/cos-2021/cos2021-media-factsheet---striving-for-better-health-for-all.pdf
- 261. Teo J (2021). Budget debate: new task force to boost women and children's health. The Straits Times, 5 March.
- 262. Barnardo's (2023). Children and young people's Health Equity Collaborative. https://www.barnardos.org.uk/health-equity-collaborative
- 263. Royal College of Paediatrics and Child Health (2020). State of child health child health workforce. https://stateofchildhealth.rcpch.ac.uk/evidence/ workforce/child-health-workforce/
- 264. Nursing & Midwifery Council (2023). The NMC register 1 April 2022–31 March 2023. https://www.nmc.org.uk/globalassets/sitedocuments/data-reports/may-2023/0110a-annual-data-report-full-uk-web.pdf
- 265. Royal College of Midwives (2023). England state of maternity services 2023. https://www.rcm.org.uk/media/6915/england-soms-2023.pdf
- 266. Institute of Health Visiting (2022). Health visitor workforce numbers in England reach an all-time low. https://ihv.org.uk/news-and-views/news/health-visitor-workforce-numbers-in-england-reach-an-all-time-low/
- 267. Conti G & Dow A (2021). Using FOI data to assess the state of Health Visiting Services in England before and during COVID-19. https://discovery.ucl.ac.uk/id/eprint/10132710/1/Conti_Dow_COVID-19_Health_Visiting_FOI1_POSTING_Aug.2021.pdf
- 268. UCL (2023). ECHILD project website. https://www.ucl.ac.uk/child-health/research/population-policy-and-practice-research-and-teaching-department/cenb-clinical-20
- $269. \ \ UCL \ Centre \ for \ Longitudinal \ Studies (2023). \ \textit{Early Life Cohort Feasibility Study}. \ \underline{\text{https://cls.ucl.ac.uk/cls-studies/early-life-cohort-feasibility-study/life}. \ \ \underline{\text{https://cls.ucl.ac.uk/cls-studies/early-life-cohort-feasibility-studies/early-life-cohort-feasibility-studies/early-life-cohort-feasibility-studies/early-life-cohort-feasibility-studies/early-life-cohort-feasibility-studies/early-life-cohort-feasibility-studies/early-life-cohort-feasibility-studies/early-life-cohort-feasibility-studies/early-life-cohort-feasibility-studies/early-life-cohort-feasibility-studies/early-life-cohort-feasibility-studies/early-life-cohort-feasibility-studies/early-life-cohort-feasibility-studies/early-life-cohort-feasibility-studies/early-life-cohort-feasibility-studies/early-life-cohort-feasibility-studies/early-life-cohort-$
- 270. Re3data.Org (n.d.). Health Data Research Innovation Gateway. https://www.re3data.org/repository/r3d100013505
- 271. HDR UK (2023). The Sudlow Review. https://www.hdruk.ac.uk/helping-with-health-data/the-sudlow-review/
- 272. HDR UK (2023). Social and environmental determinants of health. https://www.hdruk.ac.uk/research-driver-programmes/social-and-environmental-determinants-of-health/
- 273. ONS (2023). Health Index for England: 2015 to 2021. https://www.ons.gov.uk/releases/healthindexforengland2015to2021
- 274. Born in Bradford (2023). Connected Bradford. https://borninbradford.nhs.uk/what-we-do/cohort-studies/connected-bradford/
- 275. Swansea University (2023). Secure Anonymised Information Linkage Databank (SAIL Databank). https://popdatasci.swan.ac.uk/centres-of-excellence/sail/
- 276. Royal College of Paediatrics and Child Health (2023). NHS number as a unique identifier for children position statement. https://www.rcpch. ac.uk/resources/nhs-number-unique-identifier-children-position-statement
- 277. Department for Education (2013). Unique pupil numbers. https://www.gov.uk/government/publications/unique-pupil-numbers
- 278. Department for Education (2010). *United Nations Convention on the Rights of the Child (UNCRC): how legislation underpins implementation in England*. https://www.gov.uk/government/publications/united-nations-convention-on-the-rights-of-the-child-uncrc-how-legislation-underpins-implementation-in-england
- 279. The British Academy (2022). Reframing childhood: final report of the Childhood Policy Programme. https://www.thebritishacademy.ac.uk/documents/4213/BA1117_Childhood_Policy_Programme_V4-Digital_130722.pdf
- 280. Lamb A, Murray A & Lovett R (2021). The challenges of measuring and valuing quality of life in preschool children: a retrospective review of NICE appraisals. Children (Basel) 8.

The Academy of Medical Sciences

Academy of Medical Sciences 41 Portland Place

X @acmedsci

+44 (0)20 3141 3200 info@acmedsci.ac.uk www.acmedsci.ac.uk

Registered Charity No. 1185329 Incorporated by Royal Charter. Registration No. RC000905



Scan QR Code
To view & download
the full report